



MLAA EXPO '24 BUMPER EDITION











www.sglocks.com.au







VISIT
OUR STAND
BOOTHS 38-43



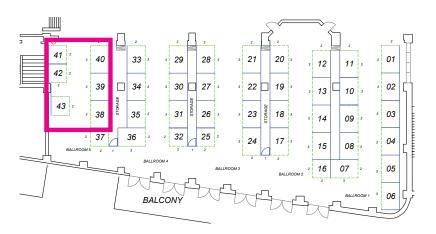








43rd Annual Conference & Trade Exphibition 25 October, 2024 - 26 October, 2024



Visit the Visit the Expo stand this year Booths 38-43



SG Lock & Security is a wholesale distribution company with over 70 years experience.

Innovation is what drives us. We distribute throughout Australia and New Zealand an expansive range of traditional and modern security products sourced both internationally and locally.

Our company is defined by our 3 Core Values:

Customer Service & Satisfaction

Our customers are our partners and our goal is to provide the best possible service and customer satisfaction

Quality & Value

We supply products that are high quality while at the same time offering great value.

Innovation

We are small enough to listen to our customers and large enough to deliver better solutions for their businesses.

INDEX



WACHTER
KEY SAFESP. 5
₽ADLOCKSP. 6-7
odes ANCHOR & SECURITY CHAINP. 8-9
KEY CABINETS & CASHBOXP. 10-11
SAFES P. 12-19
JMN
KEY MACHINES
TRANSPONDER KEYS
REMOTESP. 28-29
DOMESTIC KEYSP. 30-31
LOCKTON
MORTICE LOCK RANGEP. 34-53
DOOR CLOSERS
A PANIC BARSP. 56-57
PADLOCKP. 58-61
SHOP DISPLAY BOARDSP.62-63
CYLINDERS
E-SERIES
ESSENTIALSP. 82-85
ৰী SGT
XTOOL AUSTRALIAP. 88-93
ORIGINAL LISHI
XHORSE
*KEYDIY KEYDIY
GARAGE & GATEP. 99
AUTEL
LOCKDECODERS
RESTRICTED KEY SYSTEMP. 104-107

Lock Pins

RESTRICTED KEY SYSTEM.....P. 108-111







ALWAYS THE SAFE CHOICE!





SCAN TO SEE THE COMPANY VIDEO





In Wetter-Volmarstein, the ancestral home of BURG-WÄCHTER, skilled craftsmen were building locks in the protection of Volmarstein Castle in 1750. This castle is the unmistakable trademark of BURG-WÄCHTER and symbolises quality, security and innovation

BURG-WÄCHTER is a 4th Generation Family-Owned private business, with nearly 800 employees.

Operating under the slogan "Always the Safe Choice", BURG-WÄCHTER offers over 3000 high quality products including:

Safes, Locks & Bolts, Cash Boxes, Key Cabinets, Electronic Smart Home Locking Systems & Smart Home Devices plus many more.

BURG-WÄCHTER have a prime market-leading position in worldwide production and distribution with facilities in Germany, Romania and China.

BURG-WÄCHTER products frequently receive awards and accolades for their state-of-the-art technology and design.

Their first class knowledge and experience is not only passed from generation to generation but is also shared with their partners across the world.

This ever-expanding knowhow ensures that people all over the world trust the BURG-WÄCHTER brand.



We are excited to have Michael Gemmeke from BURG-WÄCHTER once again travelling to Australia for the 2024 MLAA Conference as a guest of exhibitor and trade member SG Lock & Security.

Michael has been a proud member of the BURG-WÄCHTER team since 1992 as the Sales Manager for the companies Export Division.

Michael has been working with the SG Lock & Security team for over 2 decades and is one of their most valued and longest standing partners in the business.

"I am happy to say that I have been working closely and successfully with SIEPER Group for over 20 years and it has proven to be an exemplary partnership." – Michael Gemmeke

KEYSAFE RANGE





Art. **KS-10**

'KeySafe' Combination (Max. 7cm Key) - CARDED

PRODUCT DESCRIPTION

4-digit, resettable combination locking '0-0-0-0' auto stop aids opening in poor light Very strong zinc die-cast body

Secure storage for keys and other valuables

Easy and controlled access for workmen, car rental, care personnel, tourists, etc For wall mounting indoors or protected outdoor areas

PRODUCT SPECIFICATION

- Size (H x W x D): 61 x 85 x 39 mm
- Max Key Length: 7 cm





Art. **KS-30**

'KeySafe' Combination (Max. 9cm Key) - CARDED

PRODUCT DESCRIPTION

4-digit, resettable combination locking '0-0-0' auto stop aids opening in poor light Very strong zinc die-cast body

Secure storage for keys and other valuables

Easy and controlled access for workmen, car rental, care personnel, tourists, etc For wall mounting indoors or protected outdoor areas

PRODUCT SPECIFICATION

- Size (H x W x D): 120 x 90 x 40 mm
- Max Key Length: 9 cm





Art. **KS-40**

'KeySafe' Combination (Max. 11cm Key) - CARDED

PRODUCT DESCRIPTION

4-digit, resettable combination locking '0-0-0-0' auto stop aids opening in poor light Very strong zinc die-cast body

Secure storage for keys and other valuables

Easy and controlled access for workmen, car rental, care personnel, tourists, etc For wall mounting indoors or protected outdoor areas

PRODUCT SPECIFICATION

- Size (H x W x D): 145 x 105 x 55 mm
- Max Key Length: 11 cm





Art. **KS-20**

'KeySafe' Combination (Max. 12cm Key) - CARDED

PRODUCT DESCRIPTION

4-digit, resettable combination locking '0-0-0-0' auto stop aids opening in poor light Very strong zinc die-cast body Secure storage for keys and other valuables

Easy and controlled access for workmen, car rental, care personnel, tourists, etc For wall mounting indoors or protected outdoor areas

PRODUCT SPECIFICATION

- Size (H x W x D): 83 x 135 x 46 mm
- Max Key Length: 12 cm



PADLOCK RANGE

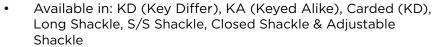
'Magno' PADLOCK Range



PRODUCT DESCRIPTION

- Solid Brass Body
- Double Bolted
- Hardened Chrome Plated Steel Shackle
- Rustproof Interior
- High Breaking Strength

PRODUCT SPECIFICATION



- Body Width available: 15 mm, 20 mm, 25 mm, 30 mm,
 35 mm, 40 mm, 45 mm, 50 mm, 60 mm
- Spare Key Blanks available

Art ID.	Size	Available variations
400-E-15	15 mm	KD, KA & Carded (KD)
400-E-20	20 mm	KD, KA, Carded (KD) & Long Shackle
400-E-25	25 mm	KD, KA & Carded (KD)
400-E-30	30 mm	KD, KA & Carded (KD) & S/S Shackle
400-E-35	35 mm	KD, KA & Carded (KD)
400-E-40	40 mm	KD, KA, Carded (KD), Long Shackle, S/S Shackle & Closed Shackle
400-E-45	45 mm	KD, KA & Carded (KD)
400-E-50	50 mm	KD, KA, Carded (KD), Long Shackle, S/S Shackle, Closed Shackle & Adjustable shackle
400-E-60	60 mm	KD, KA & Carded (KD)

SCAN TO SEE THE FULL RANGE OF MAGNO PADLOCKS

2024 EXPO





'Chromo' Combination Padlock Range



PRODUCT DESCRIPTION

- Aluminium Body
- Shackle Chrome Plated
- 3 Digit Rolls (90-20, 90-30)
- 4 Digit Rolls (90-40)

PRODUCT SPECIFICATION

- Carded
- Body Width avalible: 20 mm, 30 mm & 40 mm

Art ID.	Size	Length	Shackle Clearance	Shackle size
90-20	20 mm	55 mm	22 mm x 9 mm	3.2 mm
90-30	30 mm	75 mm	27 mm x 12 mm	5 mm
90-40	40 mm	90 mm	32.5 mm x 18.5 mm	6.5 mm











Commercial' Combination Padlock Range



PRODUCT DESCRIPTION Solid Brass Body

- Stainless Steel Shackle
- Double bolted
- Ideal for strong weather influences
- Re-settable Combination
- 4 Digit Rolls

PRODUCT SPECIFICATION (99-Ni-50)

- Carded
- Body Width: 50 mm
- Total Length: 80.5 mm
- Shackle Clearance: 30 mm (Height) x 25 mm (Width)
- Shackle Diameter: 8 mm

PRODUCT SPECIFICATIONS (99-Ni-HB-50/65)

- Carded
- Body Width: 50 mm
- Total Length: 107.5 mm
- Shackle Clearance: 57 mm (Height) x 25 mm (Width)
- Shackle Diameter: 8 mm

Art ID.

99-Ni-HB-50/65



Circle' 70mm COMBI. PADLOCK - CARDED



PRODUCT DESCRIPTION

- Stainless Steel Body
- Hardened Chrome-plated Shackle
- Protection against cutting
- 4 Digit Rolls
- 10,000 Different Combinations
- **Rubber Impact Protection**

PRODUCT SPECIFICATION

- Carded
- Total Length: 70 mm
- Shackle Clearance: 14 mm (Height) x 24 mm (Width)
- Shackle Diameter: 9 mm

Art ID. 23-C-70

Combi-Lock' Combination Padlock Range



PRODUCT DESCRIPTION

- Solid Brass Body
- 3 Digit Rolls (80-15, 80-20, 80-30)
- 4 Digit Rolls (80-40)

PRODUCT SPECIFICATION

- Carded
- Body Width available: 15 mm, 20 mm, 30 mm & 40 mm

Art ID.	Size	Length	Shackle Clearance	Shackle size
80-15	15 mm	44 mm	16 mm x 6.5 mm	3 mm
80-20	20 mm	55 mm	22 mm x 9 mm	3.2 mm
80-30	30 mm	75 mm	27 mm x 12 mm	5 mm
80-40	40 mm	90 mm	32.5 mm x 18.5 mm	6.5 mm





2024 EXPO

2024 EXPO





ANCHOR & SECURITY CHAIN

SECURITY ANCHOR - Hardened Steel Anchor Plate



Art ID. SA1180-SB

PRODUCT DESCRIPTION

- For wall or floor mounting
- Hardened steel anchor plate and bracket
- With 6 mm thick tamper-proof anchor bolts
- Concealed screw connection, with optional back plate for continuous mounting
- · Fastening material is included
- For securing bicycles and motorcycles, garden furniture and tools, garbage bins or objects on construction sites

PRODUCT SPECIFICATION

- Height: 53.8 mm
- Width: 108 mm
- Colour: Black
- Material: Steel



SECURITY ANCHOR - With 10mm Tamper-Proof Anchor Bolts

PRODUCT DESCRIPTION

- · For wall or floor mounting
- Hardened steel plate, 6 mm thick
- With 10 mm thick tamper-proof anchor bolts
- Fastening material is included
- For securing bicycles and motorcycles, garden furniture and tools, garbage bins or objects on construction sites

PRODUCT SPECIFICATION

- · Height: 80 mm
- Width: 150 mm
- Colour: Black





Loop End CABLE 10mm Diameter

PRODUCT DESCRIPTION

BW Loop Ended Security Cable.

This high quality flexible steel cable is great for securing several objects together in combination with a padlock such as tool kits, garden furniture and recreational vehicles.

The 10 mm diameter loops will comfortably accommodate a large variety of padlocks.



- Cable Material: Steel
- Length: 250 cm (500 for the 750-500)
- Loop Diameter: 10 mm

Art ID.	Size	Length
750-250	10 mm	250 cm
750-500	10 mm	500 cm











Hard. CHAIN - 6 mm Sq. Diameter



PRODUCT DESCRIPTION

- Hardened square chain
- · High-quality textile-coated
- 6mm Squared

Art ID.	Size	Length
SKM-6/60	6 mm	60 cm
SKM-6/90	6 mm	90 cm



Hard. CHAIN - 8 mm Sq. Diameter



PRODUCT DESCRIPTION

- Hardened square chain
- High-quality textile-coated
- 8mm Squared

Art ID.	Size	Length
SKM-8/90	8 mm	90 cm



Hard. CHAIN - 6 mm Sq. Dia. - 90 cm Long *Combi. Lock*



PRODUCT DESCRIPTION

- Hardened square chain
- High quality textile sleeve
- 6mm Square link
- Resettable combination

PRODUCT SPECIFICATION

- Length: 90cm
- Cable Diameter: 6mm
- 5-Digit Combination



Keyed BICYCLE CABLE - 120 cm Long (25 mm Dia.)



PRODUCT DESCRIPTION

- Extremely strong steel cable lock
- Strong plastic coating offers protection against damages
- · Locking head and steel cable form a unit
- High number of key differs

PRODUCT SPECIFICATION

- Length: 120 cm
- Cable Diameter: 25 mm
- Key Blank: 73W

Art ID.

Art ID.

280-C-90

570-120



Keyed BICYCLE CABLE - 180 cm Long (10 mm Dia.)



PRODUCT DESCRIPTION

- High quality 6 pin cylinder
- Incl. mounting bracket

PRODUCT SPECIFICATION

- Length: 180cm
- Cable Diameter: 10mm



Art ID. **1360-180**



KEY CABINETS & CASH BOX

'Combination' KEY CABINET - 20 Hooks



Art ID. **KC20-C**

PRODUCT DESCRIPTION

- Lockable key box
- Combination lock
- 3 Digit rolls
- 20 Hooks

PRODUCT SPECIFICATION

Height: 200 mmWidth: 160 mmDepth: 60 mm



'Combination' KEY CABINET - 36 Hooks



PRODUCT DESCRIPTION

- Lockable key box
- Combination lock
- 3 Digit rolls
- 36 Hooks

PRODUCT SPECIFICATION

Height: 300 mmWidth: 240 mmDepth: 60 mm



'6700 Series' KEY CABINET



PRODUCT DESCRIPTION

- Inexpensive key cabinet
- Folding keyboards
- Two colour varnishing (body dark grey, door light grey)
- 57 -204 Hooks

Art ID.	Height	Width	Depth	Hooks
6700/57-R	280 mm	215 mm	70 mm	57
6700/74-R	330 mm	245 mm	85 mm	74
6700/108-R	380 mm	285 mm	105 mm	108
6700/176-R	380 mm	285 mm	105 mm	176
6700/204-R	430 mm	325 mm	125 mm	204









'Combination' CASH BOX - 200 mm (8")



Art ID.

CODE 5020

PRODUCT DESCRIPTION

- Cash box with counting tray & combination lock
- Flush handle
- Practical cash box for the home or office
- Lock your jewellery, cash, other valuables
- Three-digit code combination

PRODUCT SPECIFICATION

- Dimensions (W x D x H): 200 x 160 x 90 mm
- Colour: RED



'Combination' CASH BOX - 250 mm (10")



Art ID.

CODE 5025

PRODUCT DESCRIPTION

- Cash box with counting tray & combination lock
- Flush handle
- Practical cash box for the home or office
- Lock your jewellery, cash, other valuables
- Three-digit code combination

PRODUCT SPECIFICATION

- Dimentions (W x D x H): 250 x 180 x 90 mm
- Colour: BLUE



'Money' CASH BOX



PRODUCT DESCRIPTION

- Cash box with tray
- Flush handle
- Supplied with 2 x keys



Art ID.	Height	Width	Depth	Colour
5015	80 mm	150 mm	120 mm	Green
5020	90 mm	200 mm	160 mm	Blue
5025	90 mm	250 mm	180 mm	Black
5030	90 mm	300 mm	240 mm	Grey





PHRE-SAFE

THE BENCHMARK OF ITS CLASS



REDEFINING SAFE OPENING

Modern protection at home and in the office at an affordable price - new electronic lock provides the higest level of convenience.











The benchmark in its class

SECURE & MODERN THE NEW PURE-SAFE COMBINES THE MOST IMPORTANT FEATURES EXPECTED OF A QUALITY SAFE OF THIS CLASS.

A growing number of people are opting for the additional security of a safe. Ideal for locking away watches, jewelery, cash, cards and ID documents before leaving the house. The new Pure-Safe safes offer a good level of protection at an extremely attractive price. The Pure-Safe has some very unique features.

For example, the convenient, automatic door opening by motorised bolts on all models with an electronic lock. The new control panel is flush-mounted in the door and operates with absolute precision. There is something to suit everyone among the models - including those with a conventional key lock.



Solid protection. All Pure-Safe models offer a robust level of security. The door is double-walled, the locking bolts are reinforced and the body has protection against drilling. After all, security counts!

Automatic door opening. The Pure-Safe motorised bolts open the door automatically by simply entering the code. Valuables can then be conveniently placed inside or removed - a real benefit!



Modern & Clear Design

- ✓ Flush-mounted electronic lock with Key override
- ✓ Haptic feedback when a button is pressed.
- ✓ Clear display with precise indication



PURE-SAFE









Information board for Pure-Safe

Prominently positioned.

Your customers can see all the details on the Pure-Safe at a glance thanks to the safe centre information board.













Art ID. PS110-E

- Exterior Size (H x W x D): 180 x 280 x 200mm
- Interior Size (H x W x D): 176 x 276 x 143mm
- Door size (H x W): 130 x 186mm
- Weight (Kg): 7.1
- Volume (L): 6.7



Art ID. PS120-E

- Exterior Size (H x W x D): 255 x 350 x 300mm
- Interior Size (H x W x D): 251 x 346 x 238mm
- Door size (H x W): 183 x 231mm
- Weight (Kg): 12.8
- Volume (L): 21



Art ID. PS120-E-EWS

- Exterior Size (H x W x D): 255 x 350 x 300mm
- Interior Size (H x W x D): 251 x 346 x 238mm
- Door size (H x W): 183 x 231mm
- Weight (Kg): 12.8
- Volume (L): 21



Art ID. PS130-E-LAPTOP

- Exterior Size (H x W x D): 200 x 445 x 380mm
- Interior Size (H x W x D): 196 x 441 x 318mm
- Door size (H x W): 129 x 331mm
- Weight (Kg): 14
- Volume (L): 28



Art ID. PS130-E

- Exterior Size (H x W x D): 320 x 440 x 350mm
- Interior Size (H x W x D): 316 x 436 x 293mm
- Door size (H x W): 242 x 317mm
- Weight (Kg): 19.2
- Volume (L): 39



Art ID. PS140-E

- Exterior Size (H \times W \times D): 500 \times 416 x 350mm
- Interior Size (H x W x D): 496 x 412 x 293mm
- Door size (H x W): 422 x 293mm
- Weight (Kg): 26
- Volume (L): 58



Art ID. PS110-K

- Exterior Size (H x W x D): 180 x 280 x 200mm
- Interior Size (H x W x D): 176 x 276 x 143mm
- Door size (H x W): 130 x 186mm
- Weight (Kg): 7.1
- Volume (L): 6.7



Art ID. PS120-K

- Exterior Size (H x W x D): 255 x 350 x 300mm
- Interior Size (H x W x D): 251 x 346 x 238mm
- Door size (H x W): 183 x 231mm
- Weight (Kg): 12.8
- Volume (L): 21

Art ID. PS130-K \$ 212.18 ex. GST

- Exterior Size (H x W x D): 255 x 350 x 300mm
- Interior Size (H x W x D): 251 x 346 x 238mm
- Door size (H x W): 183 x 231mm
- Weight (Kg): 12.8
- Volume (L): 21







"Best in Class"



Combi-Line Ticks all the Boxes 1

75% Higher Insurance Rating

Insurable Rating Up to \$35,000





10% More Space

THE PERSON NAMED OF THE PERSON NAMED IN PERSON



100% Certified Fire Rating LFS 30 - 30 Minutes fire protection





100% Certified Security Rating S2 Certified protection against burglary













Combi-Line Range







CL420



CL440



CL460









'Combi-Line' SAFE - Electronic

PRODUCT DESCRIPTION:

- The BURG-WACHTER Combi-Line range of Safe Cabinets are both Security & Fire Certified. They are ideal for the safe storage of documents, cash, jewellery, arms or ammunition, coins and valuables.
- Security Level S 2 according to DIN EN 14450
- Security Level B according to VDMA 24992, May 1995
- Insurance Rating \$35,000 approx.
- Fire Resistance LFS 30 according to EN 15659 30 minutes fire protection for paper
- Fire-protective material according to DIN 4102
- · Composite insulation in front of the door leaf as heat protection for the lock and bolts
- Tested and certified protection against burglary and fire
- Double-walled construction
- · Internal hinge
- · Lateral locking through strong round bolts of 25 mm plus sliding bolt on the top
- All-over gripping rail on the hinge side
- Prepared for both wall and floor fixing, with fixing material extreme high breaking strength
- Colour: Black
- Standard series with 1 shelf each
- Fixing hole diameter to suit up to 10 mm bolt

SecuTronic - Code lock with EBS Certification

- ECB·S certified safe lock according to EN class A
- Programmable electronic combination lock
- Admin & 1 User code
- Audit Trail shows time and date that User 1 has opened safe
- 1,000,000 different codes possible Version E "SecuTronic"















Art ID. CL410-E

- Exterior Size (H x W x D): 320 x 435 x 380 mm (not including key pad)
- Keypad protrudes 15 mm & handle protrudes 63 mm only when pulled out to open safe
- Interior Size (H x W x D): 205 x 320 x 232 mm
- Door Size (H x W): 205 x 265 mm
- Weight (KG): 44
- Volume(L): 15

Art ID. CL420-E

- Exterior Size (H x W x D): 360 x 495 x 445 mm (not including key pad)
- Keypad protrudes 15 mm & handle protrudes 63 mm only when pulled out to open safe
- Interior Size (H x W x D): 245 x 380 x 297 mm
- Door Size (H x W): 245 x 325 mm
- Weight (KG): 55
- Volume(L): 27

Art ID. CL440-E

- Exterior Size (H x W x D): 560 x 495 x 445 mm (not including key pad)
- Keypad protrudes 15 mm & handle protrudes 63 mm only when pulled out to open safe
- Interior Size (H x W x D): 445 x 380 x 297 mm
- Door Size (H x W): 445 x 325 mm
- Weight (KG): 77
- Volume(L): 50









'Karat' SAFE - Electronic

PRODUCT DESCRIPTION:

- Insurance rating \$70,000
- Protected against burglary and fire. Triple-walled body.
- Exterior walls made from flame-cutting resistant stainless steel.
- Double-walled door, with additional armouring.

- Door leaf thickness 7 mm Siemens-Martin Steel.
 Three sided locking through strong square bolts.
 Top and bottom bolts feature integrated steel rollers to protect against cutting attacks.
- Extreme protection against flame cutting, drilling and attack
- All over gripping hinge.
- Prepared for both wall and floor fixing fixing materials extremely high breaking strength. Fire protective material in body and door, with special fire-fold for added protection. Depth for files of common size, with 1 adjustable shelf.

- Platinum grey finish.
- Armoured high security double-bit lock (Resettable lock)

SecuTronic - the first biometric safe lock with VdS Certification

- Developed by BURG-WÄCHTER.
- VdS approved lock with fingerscan module, EN 1300 class 2.
- Programmable electronic lock.
- 10 x 6-digit pincodes.
- 1,000,000 possible combinations.
- Up to 20 x fingerscans.
- When opening with fingerscan, 2 different fingers must be entered/programmed.
- Scanner only accepts 'real, live fingers.'
- Precise finger scanner, for accurate reading.
- Intelligent, menu driven operation.
- Administration of up to 10 users, 1,000,000 million different combinations and up to 300 optional TSE E-keys.
- User names, access times and rights, calendar functions etc are available.



Art ID. MT640-E-FP

- Exterior Size (H x W x D): 340 x 430 x 390 mm
- Interior Size (H x W x D): 250 x 348 x 294
- Door Size (H x W): 250 x 336
- Weight (KG): 48kg
- Volume(L): 25.8
- Keypad protrudes 15mm & handle protrudes 63mm only when pulled out to open safe

INSURABLE RATING Recommended up to



SECURITY GRADE O ECB-S

Certified protection against burglary





- New Pad design High quality touch electronics 1 administrator and 9 user codes Simple intuitive menu structure
- Time Date Year
- Audit trail Integrated fingerprint module 20 fingerprints



Art ID. MT660-E-FP

- Exterior Size (H x W x D): 530 x 430 x 390
- Interior Size (H x W x D): 440 x 348 x 294
- Door Size (H x W): 440 x 336
- Weight (KG): 60
- Volume(L): 45.3
- Keypad protrudes 15mm & handle protrudes 63mm only when pulled out to open safe

'Karat' SAFE - Keyed



Art ID. MT640-K

- Exterior Size (H x W x D): 340 x 430 x 390 mm
- Interior Size (H x W x D): 250 x 348 x 294 mm
- Door Size (H x W): 250 x 336 mm
- Weight (KG): 48
- Volume(L): 25.8



Art ID. MT660-K

- Exterior Size (H x W x D): 530 x 430 x 390 mm
- Interior Size (H x W x D): 440 x 348 x 294 mm
- Door Size (H x W): 440 x 336 mm
- Weight (KG): 60
- Volume (L): 45.3











INSURABLE RATING

Recommended up to \$110,000



SECURITY GRADE 1 ECB-S/VdS

Certified protection against burglary



FIRE RESISTANCE GRADE LFS 60 P

Certified protection against fire





- New Pad design High quality touch electronics 1 administrator and 9 user codes Simple intuitive menu structure

- Time Date Year
 Audit trail
 Integrated fingerprint module
 Of fingerprints

'Diplomat' SAFE-Electronic/Finger Scan

PRODUCT DESCRIPTION:

- Tested and supervised security by ECB.S/VdS.
- Insurance rating \$110,000
- Certified protection against burglary and fire.
- ECB.S Certified to Resistance Grade 1
- Resistance Grade I according to EN 1143-1
- Certified fire protection according to EN 15659. LFS 60 P
- Certified 60 minute protection against fire.
- Triple-walled body with armoured, special fireproof insulation.
- BURG-WÄCHTER special 'FPC Buildup' insulation in body and door.
- Special rear wall construction with additional armouring.
- Four-walled door with extensive armouring to protect boltwork and lock.
- Door also features BURG-WÄCHTER's patented, non-resettable double emergency locking system.
- Four sided locking through strong round bolts.
- Recessed door for added protection.
- Specially concealed hinges.
- Heat sensitive seals swells to seal door in event of a fire.
- Prepared for both wall and floor fixing fixing materials included.
- Accepts up to 12 mm bolt
- Depth for files of common size, with 1 adjustable shelf.
- Silver metallic finish.

SecuTronic - the first biometric safe lock with VdS Certification

- Developed by BURG-WÄCHTER.
- VdS approved lock with fingerscan module, EN 1300 class 2.
- Programmable electronic lock.
- 10 x 6-digit pincodes.
- 1,000,000 possible combinations.
- Up to 20 x fingerscans.
- When opening with fingerscan, 2 different fingers must be entered/ programmed.
- Scanner only accepts 'real, live fingers.'
- Precise finger scanner, for accurate reading.
- Intelligent, menu driven operation.
- Administration of up to 10 users, 1,000,000 million different combinations and up to 300 optional TSE E-keys.
- User names, access times and rights, calendar functions etc are available.



Art ID. MTD780-E-FP



Art ID. MTD760-E-FP



Art ID. MTD750-E-FP




Art ID. MTD740-E-FP

- Exterior Size (H x W x D): 985 x 500 x 462 mm (not including key pad)
- Keypad protrudes 15 mm & handle protrudes 63 mm only when pulled out to open safe
- Interior Size (H x W x D): 860 x 372 x 300 mm
- Door Size (H x W): 860 x 337 mm Weight (KG): 186
- Volume(L): 96.0

- Exterior Size (H x W x D): 625 x 500 x 462 mm (not including key pad)
- Keypad protrudes 15 mm & handle protrudes 63 mm only when pulled out to open safe
- Interior Size (H x W x D): 500 x 372
- Door Size (H x W): 500 x 337 mm
- Weight (KG): 132
 - Volume(L): 55.8

- Exterior Size (H x W x D): 470 x 500 x 462 mm (not including key pad) Keypad protrudes 15 mm & handle
- protrudes 63 mm only when pulled out to open safe Interior Size (H x W x D): 345 x 372
- Door Size (H x W): 345 x 337 mm
- Weight (KG): 104
- Volume(L): 38.5
- Exterior Size (H x W x D): 380 x 500 x 462 mm (Does not include keypad)
- Keypad protrudes 15 mm & handle protrudes 63 mm only when pulled out to open safe Interior Size (H x W x D): 255 x 372 x 300 mm
- Door Size (H x W): 255 x 337
- Weight (KG): 92 Volume(L): 28.3



Opening the future





About JMN

JMA is a premium brand in the global locksmithing market. Their history has been defined by experience and innovation for over 80 years.

The family owned business was established in 1942 in Mondragón, Spain and became a major key manufacturing business during its first generation.

JMA grew significantly and become a nationally recognized brand during the 1960s and 1970s. Constant growth in key production naturally led to the international expansion of JMA and the creation of new product lines.

Today JMA sells its products in over 100 countries, and the JMA brand has a dozen commercial branches in Europe, America, Africa and Asia, as well as production plants in both Europe and America.

JMA currently manufactures more than 2,500,000 keys per day, and it has an extensive catalogue with over 80,000 different items spread over all its product lines:

- Domestic and car keys
- Transponder technology for car key duplication
- · Remote controls for garages doors and gates
- Key and access point control duplicators

This extensive range has enabled JMA to position itself as a premium international provider of global security solutions. It is a brand that looks to the future by incorporating the latest technologies into its products while always meeting the needs of the market.





Andoni Altube
Export Sales Manager
JMA SPAIN

We are pleased to have Mr. Andoni Altube from JMA travelling again to attend the 2024 MLAA conference as one of our honoured guests.

Andoni started with the JMA Export Team back in 1998 and is now one of JMA's most senior & experienced Export Area Managers, he has been a driving force in JMA's international success.

Andoni has regularly travelled to Australia to further develop the JMA range to meet Australian Market demands.



Mikel Balerdi
Commercial Director
JMA SPAIN

We are excited to have Mr. Balerdi from JMA travelling to attend the 2024 MLAA conference as one of our honoured guests.

Mikel holds a BA Honours degree in Business Administration & Enterprise from the Mondragón University (Spain) as well as an MBA in International Commerce at ICEX- CECO (Spanish Institute for Foreign Trade) Business School (Spain) .

Mikel has held positions as National / Export manager & more recently as Export & Commercial Director.





MUL TIC ODE NXT

The next generation of Multicode NXT key cutting machines lets you cut and engrave flat keys, security keys and vehicle keys on a single machine.

Thanks to the engraving clamp set, you can engrave all sorts of keys, medallions and plates.

TECHNICAL DATA

Prismatic cutter (flat keys)

High speed steel* 1100 rpm

Cylindrical cutter (security keys)	Carbide 12000 rpm
Standard clamp (flat keys)	4-faced MP1
Clamp for dimple or sidewinder keys	2-faced interchangeable clamps
Width	427 mm
Height with tablet support mount	612 mm
Height without tablet support	431 mm
Depth	413 mm
Weight	27 kg
Effective travel	X = 45 mm / Y = 45 mm / Z = 30 mm

MOTOR DATA

Multicode NXT 24V d.c-7,5 Amp.-180W



Art ID:

MULTICODE-NXT

Art ID:

MULTICODE-NXT-ENG



KEYPRO 2.0 BY JMA





CUTTING & ENGRAVING









High quality in low dimensions

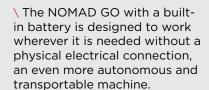
 The NOMAD is 6.5 Kg* in weight, 26 cm in length and 5 inches between Jaws centers. It's the ideal solution for van set up and mobile locksmith professionals.



Art ID: NOMAD















NOMAD BIT
Duplicate Mortice & Safe keys
in a simple, precise and
high quality way.

Art ID: NOMAD-BIT




FOUR WAY JAWS AND ERGONOMICAL CLAMPS

High quality steel jaws for precision cutting. Four way jaws allow greater ease and reliability in the clamping of the keys.



FLUID, PRECISE MOVEMENTS

The carriage offers smooth wheel movements which facilitates duplication and reduces the force needed to operate the machine.



TECHNICAL DATA	NOMAD*	NOMAD GO	NOMAD BIT*
Cutter	FP11 HSS (Ø63 x S x 16)	FP11 HSS (Ø63 x 5 x 16)	FP 32 ((Ø63 x 2,4 x 16)
Clamps	Reversible 4 faced	Reversible 4 faced	Reversible 3 faced
Width	266 mm	266 mm	266 mm
Height	215 mm	260 mm	215 mm
Depth	165 mm	165 mm	165 mm
Weight	6.5 kg	8 kg	6,5 kg
Speed	2800 rpm	2100 rpm	2800 rpm
Useful run	X= 53 mm	X= 53 mm	X=73 mm
Transmission	Ribbed belts	Ribbed belts	Ribbed belts
Displacement	Over Glycodur® bearings	Over Glycodur® bearings	Over Glycodur* bearings
Motor	220 VDC- 150W or 110 VDC- 150W	24 VDC-150W	220 VDC- 150W or 110 VDC- 150W
Power supply	240V	Lithium-Ion Battery 25.9V 2500mAh Power supply 29.4V 1A	240V



TRACK & GEM KEY DUPLICATOR

Ergonomic design /

Tracer height

adjustment /

JME

MOVE


NEW **\ MOVE BY JMA**

- \ The new MOVE mechanical key cutting machine for dimple keys, laser keys and tubular keys offers a flexible, ergonomic and highly precise professional solution.
- \ Its ease of use and portability makes it the perfect tool for those professionals always on the move.

EASY AND INTUITIVE

- \One of the main new features is the easy and intuitive mechanism for adjusting the tracer. The direction of rotation is shown on the adjustment wheel.
- \The new clamps expand the possible key cutting options by enabling tubular keys to be cut too, as well as dimple keys and laser keys.







Clamps for dimple, laser and tubular keys /

SCAN to see the video



Art ID: MOVE

TECHNICAL DATA

Motor / 220v DC - 150 W

Cutter / F1, F8, F11 Tracer / P1, P8, P11

Clamps / Grip for security, sidewinder, tubular keys

Width / 320 mm 380 mm Height / 370 mm Depth / Weight / 12 kg

Speed / 5,500 rpm

Useful run / X = 28 mm; Y = 58 mm; Z = 25 mm

Lighting / LED Transmission / Flat belt

Displacement / Linear bearings with rollers





FULL RANGE 130+ EUROPEAN MADE TRANSPONDER KEYS

JMN produces over 2,500,000 keys daily!

The Largest Key Producer in Europe







M-BT-ADVANCED

Advanced DUPLICATING REMOTE

- for Fixed & Rolling Code Remotes

PRODUCT DESCRIPTION

This new and improved version of the M-BT comes with a greater signal strength improving operating distance and an expanded compatibility range with more FIXED and ROLLING code remotes currently available on the market.

The M-BT-ADVANCED remote control duplicates 95% of Fixed code remotes and more than 40 rolling code brands using the latest Cutting Edge mobile technology.

The M-BT-ADVANCED Remote can integrate up to 4x different remotes to the 1 remote

Using the JMA REMOTES PRO phone App, you can identify, generate and copy remotes via Bluetooth.

Capable of integrating codes for 4 different original remotes on 1 device

When integrated with the JMA REMOTES PRO APP it is possible to generate an aftermarket remote for many of the popular brands that can be introduced to the Receiver





M-BT



Art ID: M-BT-ADV



PRODUCT SPECIFICATION

- 4-Buttons (each programmable to a different remote)
- Frequency: 433 868 Mhz
- Fixed Code or Rolling Code: Both Fixed and Rolling
- Programming Method: Peer to Peer or via Dedicated App
- Battery Type: Coin Battery (CR2032)









SCAN to Download









Art ID: M-TC

M-TC

Dedicated TRI-CODE remote ATA and B&D

PRODUCT DESCRIPTION

JMA M-TC TRI-CODE Universal remote, is a compact, durable remote that is compatible with ATA Triocode and B&D Tri-Tran Garage & Gate Motors.

The MT-C comes with a Pre-coded default coding type to suit ATA TrioCode Remotes.

The MT-C Can easily be converted to a B&D Remote by:

Holding down the top 2 \times buttons (1&2) on the MT-C Remote. The LED will turn on,

After 4 seconds, LED will Turn Off

Release the buttons, The coding has now been switched successfully

The remote is registered into the ATA or B&D receiver using the factory manual procedure

PRODUCT SPECIFICATION

- 4-Buttons
- Frequency: Triple Frequency 433.92, 433.47 &434.37 MHz
- Replaces PTX5v2 and B&D Tri-Tran Remotes
- Battery Type: Coin Battery (CR2032)

Replaces below:





062731

M-LT

Economical FIXED CODE Universal Remote

JMA.



JMA Art. M-LT Fixed Code Duplicating Remote. Scan QR Code (Right) to see how simple duplicating remotes can be.

Capable of cloning and duplicating a wide range of FIXED code remotes with 433 Mhz frequency.

Capable of integrating codes for 4 different original remotes on 1 device.

PRODUCT SPECIFICATION



- 4-Buttons
- Frequency: 433 Mhz
- Battery Type: Coin Battery (CR2032)

Art ID: M-LT



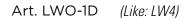
SCAN to see how simple duplicating remotes can be





Search -Silca or Ilco part numbers on







Art. LWO-2D (Like: LW5)



Art. WHI-1D (Like: WC2)



Art. TE-8I (Like: TE2)



Standard (Non-Embossed)

Art.	Like	Material
LWO-1D	LW4	* N.P Brass *
LWO-1D-BR	LW4	* All Brass *
LWO-1D-ST	LW4	*Mild Steel *

Embossed (Custom Coined)

Art.	Like	Material
LWO-1D-EMB	LW4	* N.P Brass *
LWO-1D-BR-EMB	LW4	* All Brass *
LWO-1D-ST-EMB	LW4	*Mild Steel *

Standard (Non-Embossed)

Art.	Like	Size	
LWO-2D	LW5	* N.P Brass *	
LWO-2D-BR	LW5	* All Brass *	
LWO-2D-ST	LW5	*Mild Steel *	

Embossed (Custom Coined)

Art.	Like	Size
LWO-2D-EMB	LW5	* N.P Brass *
LWO-2D-BR-EMB	LW5	* All Brass *
LWO-2D-ST-EMB	LW5	*Mild Steel *

Standard (Non-Embossed)

Art.	Like	Size
WHI-1D	WC2	* N.P Brass *
WHI-1D-BR	WC2	* All Brass *
WHI-1D-ST	WC2	*Mild Steel *

Embossed (Custom Coined)

Art.	Like	Size
WHI-1D-EMB	WC2	* N.P Brass *
WHI-1D-BR-EMB	WC2	* All Brass *
WHI-1D-ST-EMB	WC2	*Mild Steel *

Standard (Non-Embossed)

Art.	Like	Size
TE-8I	TE2	* N.P Brass *
TE-8I-BR	TE2	* All Brass *
TE-8I-ST	TE2	*Mild Steel *

Embossed (Custom Coined)

Art.	Like	Size
TE-8I-EMB	TE2	* N.P Brass *
TE-8I-BR-EMB	TE2	* All Brass *
TE-8I-ST-EMB	TE2	*Mild Steel *

MOST POPULAR DOMESTIC KEYS JMP



Art. KWI-1

(Like: KS1)





Art. YA-24D (Like: YA1E)





Nickel Plated **Brass**

Mild Steel

Art. LF-25

(Like: LF24)







Mild Steel

Art. LF-20

(Like: LF27)







Mild Steel

Standard (Non-Embossed)

Art.	Like	Size
KWI-1	KS1	* N.P Brass *
KWI-1-ST	KS1	*Mild Steel *

Embossed (Custom Coined)

Art.	Like	Size
KWI-1-EMB	KS1	* N.P Brass *
KWI-1-ST-EMB	KS1	*Mild Steel *

Standard (Non-Embossed)

Art.	Like	Size
YA-24D	YA1E	* N.P Brass *
YA-24D-ST	YA1E	*Mild Steel *

Embossed (Custom Coined)

Art.	Like	Size
YA-24D-EMB	YA1E	* N.P Brass *
YA-24D-ST-EMB	YA1E	*Mild Steel *

Standard (Non-Embossed)

Art.	Like	Size
LF-25	LF24	* N.P Brass *
LF-25-ST	LF24	*Mild Steel *

Embossed (Custom Coined)

Art.	Like	Size
LF-25-EMB	LF24	* N.P Brass *
LF-25-ST-EMB	LF24	*Mild Steel *

Standard (Non-Embossed)

Art.	Like	Size
LF-20	LF27	* N.P Brass *
LF-20-ST	LF27	*Mild Steel *

Embossed (Custom Coined)

Art.	Like	Size
LF-20-EMB	LF27	* N.P Brass *
LF-20-ST-EMB	LF27	*Mild Steel *

* all pricing is ex GST





The LOCKTON range of security products is made from the highest quality materials with state-of-the-art manufacturing and quality control.

With a comprehensive and ever-growing range of commercial hardware including; door locks, padlocks, door closers, mortice locks as well as electronic door locks and other categories. LOCKTON has a solution for your locking needs.

The Griffin is a mythical creature, part lion and part eagle, which has been known throughout history as a protector and guardian. The Griffin is symbolic of both power and bravery & is often portrayed as guarding treasure or wealth.

LOCKTON & Its Griffin - Your protector & guardian and the flagship brand for SG Lock & Security.



Pages 34-67



Pages 68-81



Pages 82-85





LOCKTON 60mm Mortice Lock

Art. SG-ML60

PRODUCT DESCRIPTION

The LOCKTON 60mm mortice lock body and latch are made from Stainless Steel, making them not only extremely tough and durable, but also extremely weather resistant to the harsh Australian environment.

The LOCKTON Art. SG-ML60 retrofits Australian standard 60mm mortice locks and comes with the required fixing screws, strikes, cylinder retaining pins, turn snib adapter, templates and instructions.

PRODUCT SPECIFICATION

- Easy change Lock Functions turn the dial on the side of the lock body (Consistent with the LOCKTON 23 mm Backset & 30 mm Backset Mortice Locks)
- Accepts Australian Oval Cylinder
- Easy close action for electric strikes
- Uses industry standard cams
- 4-hour fire rating
- 10-year warranty
- Cycle tested
- Fits doors between 32-50 mm
- Suits left & right opening doors
- Electric strike compatible



Art ID: SG-ML60



4-Hours



SL8 : Physical Security Rating



D8 : Durability Rating (500,000 Cycles)



Design for Access and mobility - AS1428.1-2009





SCAN to see the Full LOCKTON Range on SGLOCKS



Art. SG-ML95

95mm Backset





Same Commercial Quality & Functions as **60mm**

- Now in 95mm Backset

Suitable for use in all heavy traffic areas including:

- Commercial
- Education
- Retail
- Industrial
- Medical
- Government



LOCKTON 95mm Mortice Lock

Art. SG-ML95

PRODUCT DESCRIPTION

The LOCKTON 95mm mortice lock body and latch are made from 304 Stainless Steel, making them not only extremely tough and durable, but also extremely weather resistant to the harsh Australian environment.

The LOCKTON Art. SG-ML95 retrofits Australian standard 95mm mortice locks and comes with the required fixing screws, strikes, cylinder retaining pins, turn snib adapter, templates and instructions.

PRODUCT SPECIFICATIONS

- 'Easy Change' Lock Functions turn the dial on the side of the lock body (Consistent with the LOCKTON 23, 30 & 60mm Backset Mortice Locks)
- Kick off function
- Accepts Australian oval cylinder
- Easy close action for electric strikes
- Uses industry standard cams
- 10 year warranty (*)
- Cycle tested
- Fits doors between 32-50mm
- Suits left & right opening doors
- Electric strike compatible.

10 YEAR WARRANTY EVERYDAY LOW PRICE!

Art ID. SG-ML95



SL8 : Physical Security Rating



D8 : Durability Rating (500,000 Cycles)



Sc8 : Cylinder Security Rating





CYL HOLE & LEVER 'Square End' - INT PLATE Art ID: SQ-01V-25-SCP

PRODUCT DESCRIPTION

Art. SQ-01V-25-SCP - Internal Square Plate with Cylinder Hole $\&\, Lever$

- · Suits most 60 mm Australian Mortice Locks
- Retrofits most existing Wide Plate Furniture

PRODUCT SPECIFICATION

- Material: Solid Brass (Body & Handle)
- Handing: Easy change handing
- Quality Return Spring



LEVER ONLY 'Square End' - EXT PLATE Art ID: SQ-02C-25-SCP

PRODUCT DESCRIPTION

SQ-01V-25-BLK

Art. SQ-02C-25-SCP - External Square Plate with Lever Only

Matte Black (PVD)

- Suits most 60 mm Australian Mortice Locks
- Retrofits most existing Wide Plate Furniture

PRODUCT SPECIFICATION

- Material: Solid Brass (Body & Handle)
- Handing: Easy change handing
- Quality Return Spring



CYL HOLE & LEVER 'Square End' - EXT PLATE Art ID: SQ-01C-25-SCP

PRODUCT DESCRIPTION

Art. SQ-01C-25-SCP - External Square Plate with Cylinder Hole $\&\, Lever$

- Suits most 60 mm Australian Mortice Locks
- Retrofits most existing Wide Plate Furniture

PRODUCT SPECIFICATION

- Material: Solid Brass (Body & Handle)
- Handing: Easy change handing
- · Quality Return Spring



CYL HOLE ONLY 'Square End' - INT PLATE Art ID: SQ-04V-SCP

PRODUCT DESCRIPTION

Art. SQ-04V-SCP - Internal Square Plate with Cylinder Hole Only

- Suits most 60 mm Australian Mortice Locks
- Retrofits most existing Wide Plate Furniture

PRODUCT SPECIFICATION

- Material: Solid Brass (Body)
- Handing: N/A



LEVER ONLY 'Square End' - INT PLATE Art ID: SQ-02V-25-SCP

PRODUCT DESCRIPTION

Art. SQ-02V-25-SCP - Internal Square Plate with Lever Only

- Suits most 60 mm Australian Mortice Locks
- · Retrofits most existing Wide Plate Furniture

PRODUCT SPECIFICATION

- Material: Solid Brass (Body & Handle)
- Handing: Easy change handing
- Quality Return Spring



CYL HOLE ONLY 'Square End' - EXT PLATE Art ID: SQ-04C-SCP

PRODUCT DESCRIPTION

Art. SQ-04C-SCP - External Square Plate with Cylinder Hole Only

- Suits most 60 mm Australian Mortice Locks
- Retrofits most existing Wide Plate Furniture

- Material: Solid Brass (Body)
- Handing: N/A



EMERGENCY TURN & LEVER 'Square End' - EXT PLATE Art ID: SQ-03C-25-SCP

PRODUCT DESCRIPTION

Art. SQ-03C-25-SCP - External Square Plate with Emergency Turn & Lever

- Suits most 60 mm Australian Mortice Locks
- Retrofits most existing Wide Plate Furniture

PRODUCT SPECIFICATION

- · Material: Solid Brass (Body & Handle)
- Handing: Easy change handing
- Quality Return Spring



Satin chome Plated

Matte Black (PVD)

EMERGENCY TURN, INDICATOR & LEVER 'Square End' - EXT PLATE Art ID: SQ-53C-25-SCP

PRODUCT DESCRIPTION

SQ-03C-25-SCP

SQ-03C-25-BLK

Art. SQ-53C-25-SCP - External Square Plate with Emergency Turn Indicator & Lever

- Suits most 60 mm Australian Mortice Locks
- Retrofits most existing Wide Plate Furniture

PRODUCT SPECIFICATION

SQ-53C-25-BLK



Matte Black (PVD)

SNIB & LEVER 'Square End' - INT PLATE Art ID: SQ-13V-25-SCP

PRODUCT DESCRIPTION

Art. SQ-13V-25-SCP - Internal Square Plate with Turn Snib & Lever

- Suits most 60 mm Australian Mortice Locks
- Retrofits most existing Wide Plate Furniture

PRODUCT SPECIFICATION

- Material: Solid Brass (Body & Handle)
- Handing: Easy change handing
- Quality Return Spring



DA TURN SNIB ONLY 'Square End' - INT PLATE Art ID: SQ-06VDA-SCP

PRODUCT DESCRIPTION

Art. $\ensuremath{\mathsf{SQ}}\xspace\ensuremath{\mathsf{O6VDA}}\xspace\ensuremath{\mathsf{SCP}}\xspace\ensuremath{\mathsf{-}}\xspace\ensuremath{\mathsf{Internal}}\xspace\ensuremath{\mathsf{Square}}\xspace\ensuremath{\mathsf{Plate}}\xspace\ensuremath{\mathsf{But}}\xspace\ensuremath{\mathsf{DA}}\xspace\ensuremath{\mathsf{Turn}}\xspace\ensuremath{\mathsf{Square}}\xspace\ensuremath{\mathsf{Plate}}\xspace\ensuremath{\mathsf{But}}\xspace\ensuremath{\mathsf{DA}}\xspace\ensuremath{\mathsf{Turn}}\xspace\ensuremath{\mathsf{Square}}\xspace\ensuremath{\mathsf{Plate}}\xspace\ensuremath{\mathsf{But}}\xspace\ensuremath{\mathsf{DA}}\xspace\ensuremath{\mathsf{Turn}}\xspace\ensuremath{\mathsf{But}}\xspace\ensuremath{\mathsf{Plate}}\xspace\ensuremath{\mathsf{But}}\xspace\ensuremath{\mathsf{DA}}\xspace\ensuremath{\mathsf{Turn}}\xspace\ensuremath{\mathsf{But}}\xspace\ensuremath{\mathsf{Bu$

- Suits LOCKTON ML60-SLD, ML60-DB Mortice locks
- Retrofits most existing Wide Plate Furniture

PRODUCT SPECIFICATION

- Material: Solid Brass (Body)
- Handing: Easy change handing (Turn Snib)



DA TURN SNIB & LEVER 'Square End' - INT PLATE Art ID: SQ-13VDA-25-SCP

PRODUCT DESCRIPTION

Art. SQ-13VDA-25-SCP - Internal Square Plate with DA Turn Snib & Lever

- Suits most 60 mm Australian Mortice Locks
- · Retrofits most existing Wide Plate Furniture

PRODUCT SPECIFICATION

- Material: Solid Brass (Body & Handle)
- Handing: Easy change handing (Handle & Turn Snib)
- Quality Return Spring



Replacement LEVER (32 SERIES) Suits LOCKTON Wide Plate Furniture Art ID: 32LEVER-SCP

PRODUCT DESCRIPTION

Art. 32LEVER-SCP '30 Series' Lever Only - is a replacement lever for the LOCKTON range or Square & Round End furniture that suit our 60 mm Mortice lock (ML60). Simply replace the existing "25" Lever with the "32" Series Lever.

PRODUCT SPECIFICATION

- Material: Solid Brass
- · Finish: Satin Chrome Plate



Replacement LEVER (30 SERIES)	
Replacement LEVER (30 SERIES)	

Art. Type

Suits LOCKTON Wide Plate Furniture Art ID: 30LEVER-SCP

PRODUCT DESCRIPTION

Art. 30LEVER-SCP '30 Series' Lever Only - is a replacement lever for the LOCKTON range or Square & Round End furniture that suit our 60 mm Mortice lock (ML60). Simply replace the existing "25" Lever with the "30" Series Lever.

- · Material: Solid Brass
- Finish: Satin Chrome Plate



Art.	Туре
30-SCP (LEVER)	30 Series Replacment Lever



OFFSET D HANDLE & CYL HOLE 'Square End' - EXT PLATE Art ID: SQ-04V-OSET-D-SC

PRODUCT DESCRIPTION

Art. SQ-04V-OSET-D-SC - Square End Offset Fixed "D" Handle & Cylinder Hole Kit

- Suits most 60 mm Australian Mortice Locks
- Retrofits most existing Wide Plate Furniture

PRODUCT SPECIFICATION

- Material: Solid Brass (Body & Handle)
- · Handing: Easy change handing

10 YEARS



Art.	Туре
SQ-04V-OSET-D-SC	Satin chome Plated

PLAIN PLATE 'Square End' - INT PLATE Art ID: SQ-05V-SCP

PRODUCT DESCRIPTION

Art. SQ-05V-SCP -Internal Plain Square Plate without Lever or Cylinder Hole

- Suits most 60 mm Australian Mortice Locks
- Retrofits most existing Wide Plate Furniture

PRODUCT SPECIFICATION

• Material: Solid Brass





OFFSET D HANDLE ONLY 'Square End' - EXT PLATE Art ID: SQ-05V-OSET-D-SC

PRODUCT DESCRIPTION

Art. SQ-05V-OSET-D-SC - Square End Offset Fixed "D" Handle

Suits most 60 mm Australian Mortice Locks

• Retrofits most existing Wide Plate Furniture

PRODUCT SPECIFICATION

- Material: Solid Brass (Body & Handle)
- · Handing: Easy change handing



PLAIN PLATE 'Square End' - EXT PLATE Art ID: SQ-05C-SCP

PRODUCT DESCRIPTION

Art. SQ-05C-SCP -External Plain Square Plate without Lever or Cylinder Hole

- Suits most 60 mm Australian Mortice Locks
- Retrofits most existing Wide Plate Furniture

PRODUCT SPECIFICATION

· Material: Solid Brass



INDICATING DA TURN SNIB & LEVER 'Square End' - INT PLATE Art ID: SQ-63VDA-SCP

PRODUCT DESCRIPTION

Art. SQ-63VDA-25-SCP - Internal Square Plate with Indicating DA Turn Snib & Lever

- Suits most 60 mm Australian Mortice Locks
- · Retrofits most existing Wide Plate Furniture

PRODUCT SPECIFICATION

SQ-63VDA-25-BLK

- Material: Solid Brass (Plate & Handle)
- Handing: Easy change handing (Handle & Turn Snib)



Matte Black (PVD)



Full Range of Round End Furniture available



SCAN to see the Full LOCKTON Range on SGLOCKS

Dual Entry Mortice Lock Range

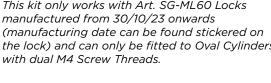


Dual Entry (Double Cyl.) **MOUNTING KIT - Suits LOCKTON** ML60 & ML95 Mortice Locks

PRODUCT DESCRIPTION

This kit is designed to convert Art. SG-ML60 60mm Mortice Lock or SG-ML95mm Mortice Lock to Dual Entry (Double Cylinder) Function.

This kit only works with Art. SG-ML60 Locks manufactured from 30/10/23 onwards (manufacturing date can be found stickered on the lock) and can only be fitted to Oval Cylinders





Art ID. ML-DEMK

Kit comes with:

- 1 x Lock Mounting Plate
- 1 x Spindle Cam
- 2 x Mounting Plate Screws
- 2 x M4 Cylinder Screws
- 2 x Oval Cylinder Cam Screws
- 1 x Instruction Manual



- SG-ML60 N
- SG-ML95 🗸

















'Square End' - EXT PLATE - DUAL ENTRY



Art ID. SQ-10C-SCP



'Square End' - EXT PLATE - DUAL ENTRY - *Matte **BLACK***



10 YEAR WARRANTY EVERYDAY LOW PRICE! **FROM**

Art ID. SQ-10C-BLK



'Round End' - EXT PLATE - DUAL ENTRY



10 YEAR WARRANTY EVERYDAY LOW PRICE! **FROM**

Art ID. RND-10C-SCP



Commercial Mortice Lock Kits

Suitable for use in all heavy traffic areas including:

- Commercial
- Education
- Retail
- Industrial
- Medical



4-Hours



SL8 : Physical Security Rating



D8 : Durability Rating (500,000 Cycles)



Design for Access and mobility - AS1428.1-2009





S

QUANTITY PRICING - Now on Mortice Lock Kits

60mm Kits

ART ID.	ORDERING OPTIONS	DESCRIPTION	Price 1+ Ex GST	Price 6+ Ex GST
ML60-KIT1	KA KD ALB	'60 mm' Mortice Lock KIT1 (CLASSROOM) - Inc. Lock, Furniture & Cylinder	CFP	CFP
ML60-KIT2	KA KD ALB	'60 mm' Mortice Lock KIT2 (ENTRANCE) - Inc. Lock, Furniture & Cylinder	CFP	CFP
ML60-KIT3	-	'60 mm' Mortice Lock KIT3 (PASSAGE) - Inc. Lock & Furniture	CFP	CFP
ML60-KIT4	KA ALB	'60 mm' Mortice Lock KIT4 (DOUBLE CYL.) - Inc. Lock, Furniture & Cylinders	CFP	CFP
ML60-KIT5	KA KD ALB	'60 mm' Mortice Lock KIT5 (DISABILITY) - Inc. Lock, Furniture & Cylinder	CFP	CFP
ML60-RND-KIT1	KA KD ALB	60 mm Mortice Lock RND-KIT1 (CLASSROOM) - Inc. Lock, RND END Furniture & Cyl.	CFP	CFP
ML60-RND-KIT2	KA KD ALB	60 mm Mortice Lock RND-KIT2 (ENTRANCE) - Inc. Lock, RND END Furniture & Cyl.	CFP	CFP
ML60-RND-KIT3	-	60 mm Mortice Lock RND-KIT3 (PASSAGE) - Inc. Lock & RND END Furniture	CFP	CFP
ML60-RND-KIT4	KA ALB	60 mm Mortice Lock RND-KIT4 (DOUBLE CYL.) - Inc. Lock, RND END Furniture & Cyl.'s	CFP	CFP
ML60-RND-KIT5	KA KD ALB	60 mm Mortice Lock RND-KIT5 (DISABILITY) - Inc. Lock, RND END Furniture & Cylinder	CFP	CFP





'60mm' Backset MORTICE LOCK *Matte Black*

PRODUCT DESCRIPTION

The LOCKTON 60mm mortice lock body and latch are made from 304 Stainless Steel, making them not only extremely tough and durable, but also extremely weather resistant to the harsh Australian environment.

The LOCKTON Art. SG-ML60-BLK retrofits Australian standard 60 mm mortice locks and comes with the required fixing screws, strikes, cylinder retaining pins, turn snib adapter, templates and instructions.

PRODUCT SPECIFICATION

- 'Easy Change' Lock Functions turn the dial on the side of the lock body (Consistent with the LOCKTON 23 mm Backset & 30 mm Backset Mortice Locks)
- Kick off function
- Accepts Australian oval cylinder
- Easy close action for electric strikes
- Uses industry standard cams
- 4-hour fire rating
- 10-year warranty
- Cycle tested
- Fits doors between 32-50 mm
- Suits left & right opening doors
- Electric strike compatible.















PRODUCT DESCRIPTION

The LOCKTON 60 mm Mortice Lock KIT 1 (CLASSROOM) contains a LOCKTON 60 mm Backset Mortice Lock, Oval Cylinder and suitable furniture.

Kit Contains:

- 1 x 60 mm Mortice Lock (Art. SG-ML60-BLK)
- 1 x External Lever with Cylinder Hole (Art. SQ-01C-25-BLK)
- 1 x Internal Lever Only (Art. SQ-02V-25-BLK)
- 1 x Oval Cylinder (Art. 410-BLK-KA1 or 410-BLK-KD)

Available in KA & KD



- 'Easy Change' Lock Functions turn the dial on the side of the lock body (Consistent with the LOCKTON 23 mm Backset & 30 mm Backset Mortice Locks)
- Accepts Australian oval cylinder
- Easy close action for electric strikes
- Uses industry standard cams
- 4-hour fire rating
- 10-year warranty
- Cycle tested



10 YEAR WARRANTY **EVERYDAY LOW PRICE!**











PRODUCT DESCRIPTION

The LOCKTON 60 mm Mortice Lock KIT 2 (ENTRANCE) contains a LOCKTON 60 mm Backset Mortice Lock, Oval Cylinder and suitable furniture.

Kit contains:

- 1 x 60 mm Mortice Lock (Art. SG-ML60-BLK)
- 1 x External Lever with Cylinder Hole (Art. SQ-01C-25-BLK)
- 1 x Internal Lever with Turn-Snib (Art. SQ-13V-25-BLK)
- 1 x Oval Cylinder (Art. 410-BLK-KA1 or 410-BLK-KD)

Available in KA & KD

PRODUCT SPECIFICATION

- 'Easy Change' Lock Functions turn the dial on the side of the lock body (Consistent with the LOCKTON 23 mm Backset & 30 mm Backset Mortice Locks)
- Accepts Australian oval cylinder
- Easy close action for electric strikes
- Uses industry standard cams
- 4-hour fire rating
- 10-year warranty Cycle tested
- Fits doors between 32-50 mm
- Suits left & right opening doors
- Electric strike compatible



D8

















Commercial Mortice Lock



23mm & 30mm Backset



Locking Status

Art.SG-SBML23

THIS AT



Short Backset MORTICE LOCKS - Narrow Stile (Vestibule)

PRODUCT DESCRIPTION

The LOCKTON Narrow stile series mortice locks, retrofit Australian standard mortice locks and come with the required fixing screws, strikes, cylinder retaining pins, turn snib adapter, templates and instructions.

- Retrofits most Australian Latching Mortice Locks
- Accepts Australian Oval Cylinder
- Includes Turn Snib Adapter, Fixing Screws, Strike Plate & Instructions
- Easy Close Action for Electric Strikes
- Uses Industry Standard Cams
- 10 Year Warranty
- Latch: Stainless Steel (Reversible)











CYL HOLE & LEVER 'Square End' - INT PLATE Art ID: NSQ-01V-25-SCP

PRODUCT DESCRIPTION

Art. NSQ-01V-25-SCP - Internal Square Plate with Cylinder Hole & Lever

- Suits Narrow Stile Mortice Locks
- Retrofits most existing Narrow Stile Furniture

PRODUCT SPECIFICATION

- Material: Solid Brass (Body & Handle)
- Handing: Easy change handing
- Quality Return Spring.



Art.	Туре
NSQ-01V-25-SCP	Satin chome Plated
NSQ-01V-25-BLK	Matte Black (PVD)

LEVER ONLY 'Square End' - EXT PLATE Art ID: NSQ-02C-25-SCP

PRODUCT DESCRIPTION

Art. NSQ-02C-25-SCP - External Square Plate with Lever Only

- Suits Narrow Stile Mortice Locks
- Retrofits most existing Narrow Stile Furniture

PRODUCT SPECIFICATION

- Material: Solid Brass (Body & Handle)
- Handing: Easy change handing
- Quality Return Spring.



Art.	Туре
NSQ-02C-25-SCP	Satin chome Plated
NSQ-02C-25-BLK	Matte Black (PVD)

CYL HOLE & LEVER 'Square End' - EXT PLATE Art ID: NSQ-01C-25-SCP

PRODUCT DESCRIPTION

Art. NSQ-01C-25-SCP - External Square Plate with Cylinder Hole & Lever

- · Suits Narrow Stile Mortice Locks
- Retrofits most existing Narrow Stile Furniture

PRODUCT SPECIFICATION

- Material: Solid Brass (Body & Handle)
- Handing: Easy change handing
- · Quality Return Spring.



LEVER ONLY 'Square End' - INT PLATE Art ID: NSQ-02V-25-SCP

PRODUCT DESCRIPTION

Art. NSQ-02V-25-SCP - Internal Square Plate with

- · Suits Narrow Stile Mortice Locks
- Retrofits most existing Narrow Stile Furniture

- Material: Solid Brass (Body & Handle)
- Handing: Easy change handingQuality Return Spring.
- 10 YEARS



Туре
Satin chome Plated
Matte Black (PVD)







EMERGENCY TURN & LEVER 'Square End' - INT PLATE Art ID: NSQ-13V-25-SCP

PRODUCT DESCRIPTION

Art. NSQ-13V-25-SCP - Internal Square Plate with Turn Snib & Lever

- · Suits Narrow Stile Mortice Locks
- Retrofits most existing Narrow Stile Furniture

PRODUCT SPECIFICATION

- · Material: Solid Brass (Body & Handle)
- Handing: Easy change handing
- Quality Return Spring.



Satin chome Plated

Matte Black (PVD)

CYL HOLE ONLY 'Square End' - INT PLATE **Art ID: NSQ-04V-SCP**

PRODUCT DESCRIPTION

NSQ-13V-25-SCP

NSQ-13V-25-BLK

Art. NSQ-04V-SCP - Internal Square Plate with Cylinder Hole Only

- Suits Narrow Stile Mortice Locks
- Retrofits most existing Narrow Stile Furniture

NSQ-04V-SCP

NSQ-04V-BLK



Satin chome Plated

Matte Black (PVD)

SNIB & LEVER 'Square End' - INT PLATE Art ID: NSQ-13VDA-25-SCP

PRODUCT DESCRIPTION

Art. NSQ-13VDA-25-SCP - Internal Square Plate with DA Turn Snib & Lever

- Suits Narrow Stile Mortice Locks
- · Retrofits most existing Narrow Stile Furniture

PRODUCT SPECIFICATION

- Material: Solid Brass (Body & Handle)
- Handing: Easy change handing
- · Quality Return Spring.



CYL HOLE ONLY 'Square End' - EXT PLATE **Art ID: NSQ-04C-SCP**

PRODUCT DESCRIPTION

Art. NSQ-04C-SCP - External Square Plate with Cylinder

- · Suits Narrow Stile Mortice Locks
- · Retrofits most existing Narrow Stile Furniture

PRODUCT SPECIFICATION



Art.	Туре
NSQ-04C-SCP	Satin chome Plated
NSQ-04C-BLK	Matte Black (PVD)

OFFSET D HANDLE & CYL HOLE 'Square End' - EXT PLATE Art ID: NSQ-04V-OSET-D-SC

PRODUCT DESCRIPTION

Art. NSQ-04V-OSET-D-SC - External Square Plate with

Offset Fixed "D" Handle & Cylinder Hole Kit

- Suits Narrow Stile Mortice Locks
- · Retrofits most existing Narrow Stile Furniture

PRODUCT SPECIFICATION

• Material: Solid Brass (Body & Handle)







Full Range of Round End Furniture available



SCAN to see the Full **LOCKTON Range on SGLOCKS**





commercial Dual Entry Mortice Lock Range



Art ID. SG-SBML23







10 YEAR WARRANTY EVERYDAY LOW PRICE!

Art ID. ML-NSDEMK

Dual Entry (Double Cyl.) MOUNTING KIT - Suits LOCKTON Narrow Stile Mortice Locks

PRODUCT DESCRIPTION

This kit is designed to convert LOCKTON Narrow Stile Mortice Locks to Dual Entry (Double Cylinder) Function.

This kit only works with Art. SG-SBML23 & SG-SBML30 Locks and can only be fitted to Oval Cylinders with dual M4 Screw Threads.

Note: The mounting plate is held in place with the cylinder by the External Furniture Plate.

Dual Entry Kit suits, 43 - 46mm door thickness

Kit comes with:

- 1 x Lock Mounting Plate
- 1 x Spindle Cam
- 2 x M4 Cylinder Screws
- 2 x Oval Cylinder Cam Screws
- 1 x Instruction Manual



SL8 : Physical Security Rating



D8 : Durability Rating (500,000 Cycles)





Fitting Steps:









Art ID. NSQ-10C-SCP

Narrow Stile - 'Square End' - EXT PLATE - DUAL ENTRY PRODUCT DESCRIPTION

Art. NSQ-10C-SCP- External Square Plate with Double Cylinder Holes.

- Suits Narrow Stile Mortice Locks (Like: LOCKTON Art. SG-SBML23/30 or equivalent)
- Retrofits most existing Narrow Stile Furniture

PRODUCT SPECIFICATION

- Material: Solid Brass (Plate)
- Mounting Screw Size: M4 x 55mm

Plate Specifications

- Dimensions (L x W x D): 185 x 25 x 14mm
- Mounting Screw Spacing: 160mm
- End Type: Square





10 YEAR WARRANTY EVERYDAY LOW PRICE!

Art ID. NSQ-10C-BLK

Narrow Stile - 'Square End' - EXT PLATE - DUAL ENTRY- *Matte BLACK*

PRODUCT DESCRIPTION

Art. NSQ-10C-BLK- External Square Plate with Double Cylinder Holes.

- Suits Narrow Stile Mortice Locks (Like: LOCKTON Art. SG-SBML23/30 or equivalent)
- Retrofits most existing Narrow Stile Furniture

PRODUCT SPECIFICATION

- Material: Solid Brass (Plate)
- Mounting Screw Size: M4 x 55mm
- Finish: Matte Black (PVD)

Plate Specifications

- Dimensions (L x W x D): 185 x 25 x 14mm
- Mounting Screw Spacing: 160mm
- End Type: Square





10 YEAR WARRANTY * EVERYDAY LOW PRICE!

Art ID. NRND-10C-SCP

Narrow Stile - 'Round End' - EXT PLATE - DUAL ENTRY

PRODUCT DESCRIPTION

Art. NRND-10C-SCP- External Round Plate with Double Cylinder Holes.

- Suits Narrow Stile Mortice Locks (Like: LOCKTON Art. SG-SBML23/30 or equivalent)
- Retrofits most existing Narrow Stile Furniture
- 10 Year Warranty

PRODUCT SPECIFICATION

- Material: Solid Brass (Plate)
- Mounting Screw Size: M4 x 55mm

Plate Specifications

- Dimensions (L x W x D): 185 x 25 x 14mm
- Mounting Screw Spacing: 160mm
- End Type: Round







Commercial Mortice Lock Kits

Suitable for use in all heavy traffic areas including:

- Commercial
- Education
- Retail
- Industrial
- Medical



SL8 : Physical Security Rating



D8 : Durability Rating (500,000 Cycles)



Design for Access and mobility - AS1428.1-2009





QUANTITY PRICING - Now on Mortice Lock Kits

23mm Kits (30mm Kits also available)

ART ID.	ORDERING OPTIONS	DESCRIPTION	Price 1+ Ex GST	Price 6+ Ex GST
SBML23-KIT1	KA KD ALB	23mm Mortice Lock KIT1 (CLASSROOM) - Inc. Lock, Furniture & Cylinder	CFP	CFP
SBML23-KIT2	KA KD ALB	23mm Mortice Lock KIT2 (ENTRANCE) - Inc. Lock, Furniture & Cylinder	CFP	CFP
SBML23-KIT3	-	23mm Mortice Lock KIT3 (PASSAGE) - Inc. Lock & Furniture	CFP	CFP
SBML23-KIT4	KA ALB	23mm Mortice Lock KIT4 (DOUBLE CYL.) - Inc. Lock, Furniture & Cylinders	CFP	CFP
SBML23-KIT5	KA KD ALB	23mm Mortice Lock KIT5 (DISABILITY) - Inc. Lock, Furniture & Cylinder	CFP	CFP
SBML23-RND-K1	KA KD ALB	23mm Mortice Lock RND-KIT1 (CLASSROOM) - Inc. Lock, RND END Furniture & Cylinder	CFP	CFP
SBML23-RND-K2	KA KD ALB	23mm Mortice Lock RND-KIT2 (ENTRANCE) - Inc. Lock, RND END Furniture & Cylinder	CFP	CFP
SBML23-RND-KIT3	-	23mm Mortice Lock RND-KIT3 (PASSAGE) - Inc. Lock & RND END Furniture	CFP	CFP
SBML23-RND-K4	KA ALB	23mm Mortice Lock RND-KIT4 (DOUBLE CYL.) - Inc. Lock, RND END Furniture & Cylinders	CFP	CFP
SBML23-RND-K5	KA KD ALB	23mm Mortice Lock RND-KIT5 (DISABILITY) - Inc. Lock, RND END Furniture & Cylinder	CFP	CFP



Mortice Lock Kits

Suitable for use in all heavy traffic areas including:

- Commercial
- Education
- Retail
- Industrial
- Medical



SL8 : Physical Security Rating



D8 : Durability Rating (500,000 Cycles)



Design for Access and mobility - AS1428.1-2009





QUANTITY PRICING - Now on Mortice Lock Kits

23mm Kits & 30mm Kits

ART ID.	ORDERING OPTIONS	DESCRIPTION	Price 1+ Ex GST	Price 6+ Ex GST
SBML23-KIT1-BLK	KA KD	23mm Mortice Lock KIT1 (CLASSROOM) - Inc. Lock, Furniture & Cylinder	CFP	CFP
SBML23-KIT2-BLK	KA KD	23mm Mortice Lock KIT2 (ENTRANCE) - Inc. Lock, Furniture & Cylinder	CFP	CFP
SBML23-KIT3-BLK	-	23mm Mortice Lock KIT3 (PASSAGE) - Inc. Lock & Furniture	CFP	CFP
SBML23-KIT4-BLK	KA	23mm Mortice Lock KIT4 (DOUBLE CYL.) - Inc. Lock, Furniture & Cylinders	CFP	CFP
SBML23-KIT5-BLK	KA KD	23mm Mortice Lock KIT5 (DISABILITY) - Inc. Lock, Furniture & Cylinder	CFP	CFP
SBML30-KIT1-BLK	KA KD	30mm Mortice Lock KIT1 (CLASSROOM) - Inc. Lock, Furniture & Cylinder	CFP	CFP
SBML30-KIT2-BLK	KA KD	30mm Mortice Lock KIT2 (ENTRANCE) - Inc. Lock, Furniture & Cylinder	CFP	CFP





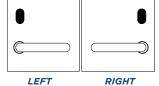
Innovative Design

Retrofits existing common Square Plate ML Furniture

Economical

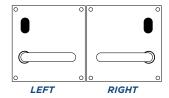
Reduced stock holding Carry the most common '162 SERIES' configurations, and be 'ready to retrofit'





'162 Series' SQ. EXTERNAL PLATE

Art ID.	Description
PSQ-01C-25-S-L	CYL HOLE & LEVER - LEFT
PSQ-01C-25-S-R	CYL HOLE & LEVER - RIGHT



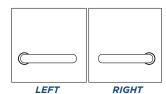
'162 Series' SQ. INTERNAL PLATE

Art ID.	Description
PSQ-01V-25-S-L	CYL HOLE & LEVER - LEFT
PSQ-01V-25-S-R	CYL HOLE & LEVER - RIGHT

FURNITURE SELECTION: Select based on the orientation of the LOCK on the DOOR when standing in front of it. RIGHT / INTERNAL INSIDE Example: When OUTSIDE and LOCK is LEFT Side of Door; Select LEFT Handed EXT. Furniture When INSIDE and LOCK is RIGHT Side of Door; Select RIGHT Handed INT. Furniture INSIDE INSIDE RIGHT / EXTERNAL Example:

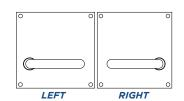
When OUTSIDE and LOCK is RIGHT Side of Door; Select RIGHT Handed EXT. Furniture

When INSIDE and LOCK is LEFT Side of Door; Select LEFT Handed INT. Furniture



'162 Series' SQ. EXTERNAL PLATE

Art ID.	Description
PSQ-02C-25-S-L	LEVER ONLY - LEFT
PSQ-02C-25-S-R	LEVER ONLY - RIGHT



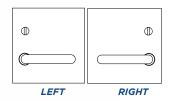
'162 Series' SQ. INTERNAL PLATE

Art ID.	Description
PSQ-02V-25-S-L	LEVER ONLY - LEFT
PSQ-02V-25-S-R	LEVER ONLY - RIGHT





'162 SERIES' Square Plate Furniture



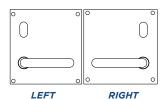
'162 Series' SQ. EXTERNAL PLATE

Art ID.	Description
PSQ-03C-25-S-L	EMERGENCY TURN & LEVER - LEFT
PSQ-03C-25-S-R	EMERGENCY TURN & LEVER - RIGHT



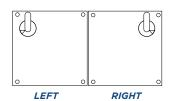
'162 Series' SQ. EXTERNAL & INTERNAL PLATE

Art ID.	Description
PSQ-05C-S	'EXT' PLAIN PLATE
PSQ-05V-S	'INT' PLAIN PLATE



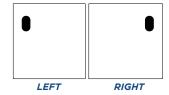
'162 Series' SQ. INTERNAL PLATE

Art ID.	Description
PSQ-13V-25-S-L	SNIB & LEVER - LEFT
PSQ-13V-25-S-R	SNIB & LEVER - RIGHT



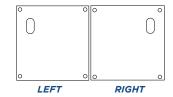
'162 Series' SQ. INTERNAL PLATE

Art ID.	Description
PSQ-23VDA-S-L	INDICATING DA TURN SNIB ONLY - LEFT
PSQ-23VDA-S-R	INDICATING DA TURN SNIB ONLY - RIGHT



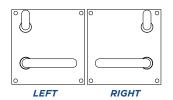
'162 Series' SQ. EXTERNAL PLATE

Art ID.	Description
PSQ-04C-S-L	CYL HOLE ONLY - LEFT
PSQ-04C-S-R	CYL HOLE ONLY - RIGHT



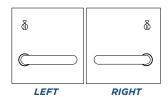
'162 Series' SQ. INTERNAL PLATE

Art ID.	Description
PSQ-06V-S-L	SNIB ONLY - LEFT
PSQ-06V-S-R	SNIB ONLY - RIGHT



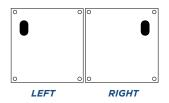
'162 Series' SQ. INTERNAL PLATE

Art ID.	Description
PSQ-13VDA-25-S-L	DA TURN SNIB & LEVER - LEFT
PSQ-13VDA-25-S-R	DA TURN SNIB & LEVER - RIGHT



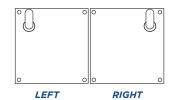
'162 Series' SQ. EXTERNAL PLATE

Art ID.	Description
PSQ-53C-25-S-L	EMERGENCY TURN, INDICATOR & LEVER - LEFT
PSQ-53C-25-S-R	EMERGENCY TURN, INDICATOR & LEVER -



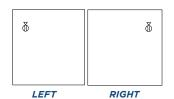
'162 Series' SQ. INTERNAL PLATE

Art ID.	Description
PSQ-04V-S-L	CYL HOLE ONLY - LEFT
PSQ-04V-S-R	CYL HOLE ONLY - RIGHT



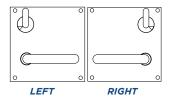
'162 Series' SQ. INTERNAL PLATE

Art ID.	Description
PSQ-06VDA-S-L	DA TURN SNIB ONLY - LEFT
PSQ-06VDA-S-R	DA TURN SNIB ONLY - RIGHT



'162 Series' SQ. EXTERNAL PLATE

Art ID.	Description
PSQ-23C-S-L	EMERGENCY TURN & INDICATOR ONLY - LEFT
PSQ-23C-S-R	EMERGENCY TURN & INDICATOR ONLY - RIGHT



'162 Series' SQ. INTERNAL PLATE

Art ID.	Description
PSQ-63VDA-25-S-L	INDICATING DA TURN SNIB & LEVER - LEFT
PSQ-63VDA-25-S-R	INDICATING DA TURN SNIB & LEVER - RIGHT

DOOR CLOSERS





'100 Series' DOOR CLOSER - Rack & Pinion (2/3/4) PRODUCT SPECIFICATION:

- SGDC100-S Door Closer
- Rack & Pinion operation
- Non-handed
- Comes with Standard arm
- · Parallel Arm Bracket
- Mounting hardware
- Simple to read installation instructions
- ** Hold open arm Optional Accessory**
- Closing range 180° 15°
- Latching speed range 15° 0°
- Suitable for door sizes 2/3/4 by template adjustment
- Size #2: Door width of 850 mm & weight of 40kg
- Size #3: Door width of 950 mm & weight of 60kg
- Size #4: Door width of 1100 mm & weight of 80kg
- 10 YEARS



'150 Series' DOOR CLOSER - Rack & Pinion - (2/3/4)

PRODUCT SPECIFICATION:

- SGDC150-S Door Closer
- Rack & Pinion operation
- Non-handed
- Comes with Standard arm
- Parallel Arm Bracket
- Mounting hardware
- Simple to read installation instructions
- ** Hold open arm Optional Accessory**
- Closing range 180° 15°
- Latching speed range 15° 0°
- Suitable for door sizes 2/3/4 by template adjustment
- Size #2: Door width of 850 mm & weight of 40kg
- Size #3: Door width of 950 mm & weight of 60kg
- Size #4: Door width of 1100 mm & weight of 80kg



CUSTOM ENGRAVING AVAILABLE QTY. 6 Art ID. SGDCI50-S-ENGR

Art ID. SGDC150-S

Art ID. SGDC100-S



Art. SGDC160-S Art. SGDC160-BLK

'160 Series' DOOR CLOSER - Rack & Pinion - (2-4)

PRODUCT SPECIFICATION:

- SGDC160-S Door Closer
- Rack & Pinion operation
- Non-handed
- · Comes with Standard arm
- Parallel Arm Bracket
- Mounting hardware
- Simple to read installation instructions
- ** Hold open arm Optional Accessory**
- Closing range 180° 15°
- Latching speed range 15° 0°
- Suitable for door sizes 2-4
- Size #2: Door width of 850 mm & weight of 40kg
- Size #3: Door width of 950 mm & weight of 60kg
- Size #4: Door width of 1100 mm & weight of 80kg
- Fire Rated AS1905, As1530
- Tested & certified to BS EN 1154:1997
- 10 YEARS



Art ID. SGDC160-S



Art. SGDC165-S Art. SGDC165-BLK

'165 Series' DOOR CLOSER - Rack & Pinion - (2-6)

PRODUCT SPECIFICATION:

- SGDC165-S Door Closer
- Rack & Pinion operation
- Non-handed
- Comes with Standard arm
- Parallel Arm Bracket
- · Mounting hardware
- Simple to read installation instructions
- ** Hold open arm Optional Accessory*
- Closing range 180° 15°
- Latching speed range 15° 0°
- Suitable for door sizes 2-6
- Size #2: Door width of 850 mm & weight of 40kg
- Size #3: Door width of 950 mm & weight of 60kg
- Size #4: Door width of 1100 mm & weight of 80kg
 Size #5: Door width of 1250 mm & weight of 100kg
- Size #6: Door width of 1400 mm & weight of 120kg
- Fire Rated AS1905, As1530
- Tested & certified to BS EN 1154:1997
- 10 YEARS



Art ID. SGDC165-S

'190 Series' DOOR CLOSER - Cam Action - PULL (1-4)

PRODUCT SPECIFICATION:

- SGDC190-S Door Closer
- Cam Action
- **Optional Hold open insert**
- Mounting hardware
- Simple to read installation instructions
- Closing range 180° 15°
- Latching speed range 15° 0°
- Suitable for door sizes 1-4
- Size #2: Door width of 850 mm & weight of 40kg
- Size #3: Door width of 950 mm & weight of 60kg
- Size #4: Door width of 1100 mm & weight of 80kg
- Fire Rated AS1905, As1530
- Tested & certified to BS EN 1154:1997



Art. **SGDC190-S-B** (PULL)

Art. **SGDC190-S-G** (PUSH)



'195 Series' DOOR CLOSER - Cam Action - PULL (1-5)

PRODUCT SPECIFICATION:

- SGDC195-S Door Closer
- Cam Action
- **Optional Hold open insert**
- Mounting hardware
- Simple to read installation instructions
- Closing range 180° 15°
- Latching speed range 15° 0°
- Suitable for door sizes 1-5
- Size #2: Door width of 850 mm & weight of 40kg
- Size #3: Door width of 950 mm & weight of 60kg
- Size #4: Door width of 1100 mm & weight of 80kg
 Size #5: Door width of 1100 mm & weight of 100kg
- 5 year warranty
- Fire Rated AS1905, As1530
- Tested & certified to BS EN 1154:1997



Art. SGDC195-S-B (PULL)

Art. **SGDC195-S-G** (PUSH)





Art. SGDC195-S-B

Art. SGDC195-S-G

(PUSH)


Art. SGDC195-BLK-B



PANIC BARS



'Available in rim & vertical types to suit a wide variety of applications & configurations'



DOUBLE DOOR PANIC EXIT KITS



Panic Exit DOUBLE DOOR KITS 'STANDARD' Door sizes

PRODUCT SPECIFICATION:

- Complies with BS EN1125
- Surface mount installation
- 304B Stainless steel construction
- High Shock resistant latching mechanism
- All inside components are of high rust resistant alloy & heavily electroplated steel to avoid corrosion
- NON Handed
- Alternative external access options available
- Compatible with 201 "Round" Cylinder for exterior access
- Latch automatically dead latches when door is closed
- Single Point Panic Bar width 820 mm
- Double Point Panic Bar width 900 mm
- Suits standard door size (820 mm) can be cut down up to 170 mm to suit smaller doors
- Dogging hold back function with Allen key slot in internal push bar (Non - Fire rated model only)



KIT INCLUDES:

- Single Point Panic Bar
- Double Point Panic Bar
- Overlapping strike

STANDARD DOOR SIZE KITS

Art ID. Description SGPD250-DDKIT Panic Exit DOUBLE DOOR KIT - Standard Door sizes - w/ Hold Back Function - Inc. 2 x Panic Bars & 1 x Overlapping Strike 🚜 SGPD250-F-DDKIT 'FIRE RATED' Panic Exit DOUBLE DOOR KIT - Standard Door Sizes - Inc.

2 x Panic Bars & 1 x O/Lap. Strike

Panic Exit DOUBLE DOOR KITS 'WIDE' Door sizes

PRODUCT SPECIFICATION:

- Complies with BS EN1125
- Surface mount installation
- 304B Stainless steel construction
- High Shock resistant latching mechanism
- All inside components are of high rust resistant alloy & heavily electroplated steel to avoid corrosion
- NON Handed
- Alternative external access options available
- Compatible with 201 "Round" Cylinder for exterior access
- Latch automatically dead latches when door is closed
- Single & Double Point Panic Bar width 1120 mm
- Suits standard door size (1120 mm) can be cut down up to 170 mm to suit smaller doors
- Dogging hold back function with Allen key slot in internal push bar (Non - Fire rated model only)



KIT INCLUDES:

- Single Point Panic Bar
- Double Point Panic Bar
- Overlapping strike



WIDE DOOR SIZE KITS

Art ID. SGPD250-WD-DDKIT Panic Exit DOUBLE DOOR KIT - Wide Door sizes - w/ Hold Back Function - Inc. 2 x Panic Bars & 1 x Overlapping Strike

改 SGPD250-WD-F-DDKIT 时 'FIRE RATED' Panic Exit DOUBLE DOOR KIT - Wide Door Sizes - Inc. 2 x Panic Bars & 1 x O/Lap. Strike





REKEYABLE PADLOCKS

40 **1**

'500 Series' 40mm PADLOCK - S/STEEL SHACKLE (KD)

PRODUCT DESCRIPTION

- 500-40-KD 40mm Padlock
- 40mm Solid brass body
- Keyed to differ
- 6.35mm Stainless steel Quick change shackle
- Re-Keyable 6 pin cylinder
- Suits Inline restricted key systems
- Can be made from key release to key retain



Collars, lanyards & Weather Covers Available

Art ID. 500/40-KA Art ID. 500/40-KD

45



'500 Series' 45mm PADLOCK - BORON SHACKLE (KD)

PRODUCT DESCRIPTION

- 500-45-KD 45mm Padlock
- 45mm Solid brass body
- Keyed to differ
- 8mm Boron Quick change shackle
- Re-Keyable C4 6 pin cylinder
- Suitable for restricted key systems
- Can be made from key release to key retain







Collars, lanyards & Weather Covers Available

Art ID. 500/45-KA **Art ID**. 500/45-KD

50



'500 Series' 50mm PADLOCK - BORON SHACKLE (KD)

10 YEARS

10 YEARS

PRODUCT DESCRIPTION

- 500-50-KD 50mm Padlock
- 50mm Solid brass body(Nickle plated)
- Keyed to Differ
- 9mm Boron Quick change shackle
- Re-Keyable C4 6 pin cylinder
- Suitable for restricted key systems
- Can be made from key release to key retain





Collars,& lanyards available

Art ID. 500/50-KA Art ID. 500/50-KD

55



'500 Series' 55mm PADLOCK - BORON SHACKLE (KD)

PRODUCT DESCRIPTION

- 500-55-KD 55mm Padlock
- 55mm Solid brass body (Chrome plated)
- Keyed to differ
- 10mm Boron Quick change shackle
- Re-Keyable C4 6 pin cylinder
- Suitable for restricted key systems
- Can be made from key release to key retain





Collars,& lanyards available

Art ID. 500/55-KA Art ID. 500/55-KD







'500 Series' Padlock CYLINDER CAM - Suits Bilock & EVVA Rest. Cyls (Pkt 20)

PRODUCT DESCRIPTION

LOCKTON Art. 500.CAM-BE Padlock Cylinder Cams. Designed to convert BILOCK and EVVA Padlock Cylinders to suit the LOCKTON Padlock Range.

PRODUCT SPECIFICATION

Art ID. 500.CAM-BE

- Packet Qty.: 20
- Padlock Cyl. Compatibility: Bilock & EVVA
- Material: Brass

40mm Padlock Shackles



Shackle Size/ Clearance	.Stainless Steel Art ID.	Shackle Diameter
27 mm	500/40.27-SS	6.35mm
50 mm	500/40.50-SS	6.35mm
75 mm	500/40.75-SS	6.35mm

45mm Padlock Shackles



Shackle Size/ Clearance	Stainless Steel Art ID.	Boron Alloy Art ID.	Brass Art ID.	Shackle Diameter
27 mm	500/45.27-SS	500/45.27	500/45.27-BR	8mm
38 mm	500/45.38-SS	500/45.38	500/45.38-BR	8mm
50 mm	500/45.50-SS	500/45.50	500/45.50-BR	8mm
75 mm	500/45.75-SS	500/45.75	500/45.75-BR	8mm
90 mm	500/45.90-SS	500/45.90	500/45.90-BR	8mm

50mm Padlock Shackles

Stainless Steel



Shackle Size/ Clearance	Stainless Steel Art ID.	Boron Alloy Art ID.	Shackle Diameter
30 mm	500/50.30-SS	500/50.30	9mm
50 mm	500/50.50-SS	500/50.50	9mm
75 mm	500/50.75-SS	500/50.75	9mm
90 mm	500/50.90-SS	500/50.90	9mm

55mm Padlock Shackles

Stainless Steel

Boron Alloy



Shackle Size/ Clearance	Stainless Steel Art ID.	Boron Alloy Art ID.	Shackle Diameter
27 mm	500/55.27-SS	500/55.27	10mm
50 mm	500/55.50-SS	500/55.50	10mm
75 mm	500/55.75-SS	500/55.75	10mm







Aluminium Padlocks

'500 AL13' 40mm ALUMINIUM PADLOCK *BLUE* - S/Steel Shackle

PRODUCT SPECIFICATION

- Body Material: 6063 Aluminium
- Body Width: 40mm
- Cylinder Profile: C4 (LW5)
- Quick Change Shackle
- Shackle Thickness: 6.35mm
- Shackle Clearance: 27mm (Fitted as Standard, longer shackle options are available)
- Shackle Material: Stainless Steel
- Key Release Function
- Key Retain Function

Art ID. 500-AL/40-BL-ALB

Art ID. 500-AL/40-BL-KD



'500 AL13' 40mm ALUMINIUM PADLOCK *GREEN* - S/Steel Shackle

PRODUCT SPECIFICATION

- Body Material: 6063 Aluminium
- Body Width: 40mm
- Cylinder Profile: C4 (LW5)
- Quick Change Shackle
- Shackle Thickness: 6.35mm
- Shackle Clearance: 27mm (Fitted as Standard, longer shackle options are available)
- · Shackle Material: Stainless Steel
- Key Release Function
- Key Retain Function

Art ID. 500-AL/40-GN-ALB

Art ID. 500-AL/40-GN-KD



'500 AL13' 40mm ALUMINIUM PADLOCK *PINK* - S/Steel Shackle

PRODUCT SPECIFICATION

- Body Material: 6063 Aluminium
- Body Width: 40mm
- Cylinder Profile: C4 (LW5)
- Quick Change Shackle
- Shackle Thickness: 6.35mm
- Shackle Clearance: 27mm (Fitted as Standard, longer shackle options are available)
- Shackle Material: Stainless Steel
- Key Release Function
- Key Retain Function

Art ID. 500-AL/40-PK-ALB

Art ID. 500-AL/40-PK-KD



'500 AL13' 40mm ALUMINIUM PADLOCK *ORANGE* - S/Steel Shackle

PRODUCT SPECIFICATION

- Body Material: 6063 Aluminium
- Body Width: 40mm
- Cylinder Profile: C4 (LW5)
- Quick Change Shackle
- Shackle Thickness: 6.35mm
- Shackle Clearance: 27mm (Fitted as Standard, longer shackle options are available)
- Shackle Material: Stainless Steel
- Key Release Function
- Key Retain Function

Art ID. 500-AL/40-OR-ALB

Art ID. 500-AL/40-OR-KD



'500 AL13' 40mm ALUMINIUM PADLOCK *RED* - S/Steel Shackle

PRODUCT SPECIFICATION

- Body Material: 6063 Aluminium
- Body Width: 40mm
- Cylinder Profile: C4 (LW5)
- Quick Change Shackle
- Shackle Thickness: 6.35mm
- Shackle Clearance: 27mm (Fitted as Standard, longer shackle options are available)
- Shackle Material: Stainless Steel
- Key Release Function
- Key Retain Function

Art ID. 500-AL/40-RD-ALB

Art ID. 500-AL/40-RD-KD







40-SERIES Accessories





40mm Weather Covers

Art ID	Description	Colour
500/40.WC-BLK	'500 Series' ALL-WEATHER COVER - Suits 40mm Padlock	BLACK
500/40.WC-BLU	'500 Series' ALL-WEATHER COVER - Suits 40mm Padlock	BLUE
500/40.WC-GRN	'500 Series' ALL-WEATHER COVER - Suits 40mm Padlock	GREEN
500/40.WC-RED	'500 Series' ALL-WEATHER COVER - Suits 40mm Padlock	RED
500/40.WC-YEL	'500 Series' ALL-WEATHER COVER - Suits 40mm Padlock	YELLOW



'500 Series' SHACKLE COLLAR
- Suits 40mm Padlock *Stainless Steel*

Art ID. 500/40.COL



'500 Series' SHACKLE LANYARD (S/Steel + Wire Rope) - Suits Art. 500-40 (6.35mm Shackle)

Art ID. 500-40.LAN



'500 Series' CUSTOM ENGRAVED 40mm Aluminium Padlocks

** This is a CUSTOMISED Product - the turn around is 1-2 days once Artwork is approved **

PRODUCT DESCRIPTION

Padlock comes fitted with a re-keyable 6 Pin Cylinder which can be configured to suit Inline Restricted Keying Systems.

These Padlocks are Laser Engraved with the Customer's BUSINESS Name & Phone Number

IMPORTANT:

This item is for 10 (Box Qty.) of the same Padlocks

Art ID	PADLOCK '500 AL13' 40mm	Colour	Qty.
500-AL/40-BL-ALB-ENGR	Laser Engraved - ALB	BLUE	BOX OF 10
500-AL/40-BL-KD-ENGR	Laser Engraved - KD	BLUE	BOX OF 10
500-AL/40-GN-ALB-ENGR	Laser Engraved - ALB	GREEN	BOX OF 10
500-AL/40-GN-KD-ENGR	Laser Engraved - KD	GREEN	BOX OF 10
500-AL/40-OR-ALB-ENGR	Laser Engraved - ALB	ORANGE	BOX OF 10
500-AL/40-OR-KD-ENGR	Laser Engraved - KD	ORANGE	BOX OF 10
500-AL/40-PK-ALB-ENGR	Laser Engraved - ALB	PINK	BOX OF 10
500-AL/40-PK-KD-ENGR	Laser Engraved - KD	PINK	BOX OF 10
500-AL/40-RD-ALB-ENGR	Laser Engraved - ALB	RED	BOX OF 10
500-AL/40-RD-KD-ENGR	Laser Engraved - KD	RED	BOX OF 10



Commercial Range Shop Display Boards







Available for LOCKTON Stockists



- Talk to your Sales Manager for more information.









Art. DB6090-ML



Art. DB6090-SBML



Art. DB6090-BLK



Art. DB6090-PADLOCKS



Art. DB6090-CLOSER



Art. DB6090-CAM



Art. DB6090-PANIC

Art.	Description
DB6090-ML	'Commercial' DISPLAY BOARD - ML60 (WIDE) - Graphic Product Info & Related Display Stock
DB6090-SBML	'Commercial' DISPLAY BOARD - ML23/30 (NAR-ROW) - Graphic Product Info & Related Display Stock
DB6090-BLK	'Commercial' DISPLAY BOARD - BLACK RANGE - Graphic Product Info & Related Display Stock
DB6090-PADLOCKS	'Commercial' DISPLAY BOARD - PADLOCKS - Graphic Product Info & Related Display Stock
DB6090-CLOSER	'Commercial' DISPLAY BOARD - DOOR CLOSERS (R&P) - Graphic Product Info & Related Display Stock
DB6090-CAM	'Commercial' DISPLAY BOARD - DOOR CLOSERS (CAM) - Graphic Product Info & Related Display Stock
DB6090-PANIC	'Commercial' DISPLAY BOARD - PANIC BARS - Graphic Product Info & Related Display Stock

LOCK CYLINDER (570) OVAL Art ID: 410-SC

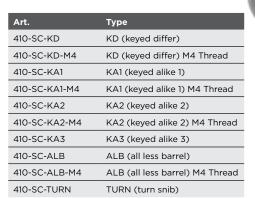
PRODUCT DESCRIPTION

LOCKTON 410-SC, 570 Oval cylinders are a commercial grade 6-pin solid brass cylinder, suitable for locks requiring an Australian oval cylinder.

PRODUCT SPECIFICATION

- · Made of Solid Brass
- Satin Chrome Finish
- C4 6-Pin with 2 x Keys (Keyed Versions)
- Available in KA (Keyed Alike), KD (Keyed to Differ) or ALB (Less Barrel, Top Loaded ready for a Restricted Barrel)
- Suitable for Restricted Inline Key Systems
- Comes with Z,X,W & "Rabbit ear" Cams
- Custom Laser Etching available





LOCK CYLINDER (570) OVAL - BLACK Art ID: 410-BLK

PRODUCT DESCRIPTION

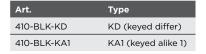
LOCKTON 410-BLK, 570 Oval cylinders are a commercial grade 6-pin solid brass cylinder, suitable for locks requiring an Australian oval cylinder.

PRODUCT SPECIFICATION

- · Made of Solid Brass
- Matte Black Finish
- C4 6-Pin with 2 x Keys (Keyed Versions)
- Available in KA (Keyed Alike) or KD (Keyed to Differ) Comes with Z,X,W & "Rabbit ear" Cams
- · Custom Laser Etching available







LOCK CYLINDER (201) ROUND Art ID: 420-SC

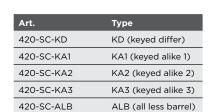
PRODUCT DESCRIPTION

LOCKTON 420-SC, 201 Round cylinders are a commercial grade 6-Pin solid brass cylinder, suitable for locks requiring an Australian 201 Cylinder

PRODUCT SPECIFICATION

- · Made of Solid Brass
- Satin Chrome Finish
- C4 6-Pin with 2 x Keys (Keyed Versions)
- Available in KA (Keyed Alike), KD (Keyed to Differ) or ALB (Less Barrel, Top Loaded ready for a Restricted Barrel)
- Suitable for Restricted Inline Key Systems
- Supplied with a Large Solid Brass Cylinder Rose
- Custom Laser Etching Available







LOCK CYLINDER (201) ROUND - BLACK Art ID: 420-BLK

PRODUCT DESCRIPTION

LOCKTON 420-BLK, 201 Round cylinders are a commercial grade 6-Pin solid brass cylinder, suitable for locks requiring an Australian 201 Cylinder

- · Made of Solid Brass
- Matte Black Finish
- C4 6-Pin with 2 x Keys (Keyed Versions)
- KD (Keyed to Differ)
- Supplied with a Large Solid Brass Cylinder Rose
- Custom Laser Etching Available





Art.	Туре
420-BLK-KD	KD (keyed differ)





LOCK CYLINDER (570) OVAL - CHROME PLATED Art ID: 410-CP

PRODUCT DESCRIPTION

LOCKTON 410-CP, 570 Oval cylinders are a commercial grade 6-pin solid brass cylinder, suitable for locks requiring an Australian oval cylinder.

PRODUCT SPECIFICATION

- · Made of Solid Brass
- · Chrome Plate Finish
- C4 6-Pin with 2 x Keys (Keyed Versions)

 Available in KA (Keyed Alike), KD (Keyed to Differ) or ALB (Less Barrel, Top Loaded ready for a Restricted Barrel)

- Suitable for Restricted Inline Key Systems
- Comes with Z,X,W & "Rabbit ear" Cams
- Custom Laser Etching available





Art.	Туре
410-CP-KD	KD (keyed differ)
410-CP-KA1	KA1 (keyed alike 1)
410-CP-ALB	ALB (all less barrel)



LOCK CYLINDER (201) ROUND - CHROME PLATED Art ID: 420-CP

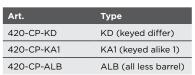
PRODUCT DESCRIPTION

LOCKTON 420-CP, 201 Round cylinders are a commercial grade 6-Pin solid brass cylinder, suitable for locks requiring an Australian 201 Cylinder

PRODUCT SPECIFICATION

- · Made of Solid Brass
- Chrome Plate Finish
- C4 6-Pin with 2 x Keys (Keyed Versions)
- Available in KA (Keyed Alike), KD (Keyed to Differ) or ALB
- (Less Barrel, Top loaded ready for a Restricted Barrel)
- Suitable for Restricted Inline Key Systems
- Supplied with a Large Solid Brass Cylinder Rose
- Custom Laser Etching Available







LOCK CYLINDER (570) OVAL- POLISHED BRASS Art ID: 410-PB

PRODUCT DESCRIPTION

LOCKTON 410-PB, 570 Oval cylinders are a commercial grade 6-pin solid brass cylinder, suitable for locks requiring an Australian oval cylinder.

PRODUCT SPECIFICATION

- Made of Solid Brass
- Polished Brass Finish
- C4 6-Pin with 2 x Keys (Keyed Versions)
- Available in KA (Keyed Differ), KA1 (Keyed Alike)
 Comes with Z,X,W & "Rabbit ear" Cams
- Custom Laser Etching available





LOCK CYLINDER (201) ROUND - POLISHED BRASS Art ID: 420-PB

PRODUCT DESCRIPTION

LOCKTON 420-PB, 201 Round cylinders are a commercial grade 6-Pin solid brass cylinder, suitable for locks requiring an Australian 201 Cylinder

PRODUCT SPECIFICATION

- Made of Solid Brass
- Polished Brass Finish
- C4 6-Pin with 2 x Keys (Keyed Versions)
- · Available in KD (Keyed to Differ)
- Supplied with a Large Solid Brass Cylinder Rose
- Custom Laser Etching Available





	Custom Etching Available Contact us for more details
_	

Art.	Туре
420-PB-KD	KD (keyed differ)

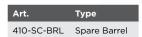
Art. Type 410-PB-KD KD (keyed differ) 410-PB-KA1 KA1 (keyed alike 1)

Custom Etching
Available
Contact us for more details

Spare BLANK BARREL No Key Broaching Suits Art. 410-SC Art ID: 410-SC-BLANK

Art.	Туре
410-SC-BLANK	Blank Barrel

Spare BARREL Lock Cylinder Suits Art. 410-SC Art ID: 410-SC-BRL



Spare 570 Oval CAM Suits Art. 410 Art ID: 410-SC-CAM



Art.	Туре
410-SC-CAM	Spare 570 cams

LOCK CYLINDER - 530 CYLINDER Art ID: 430-SC

PRODUCT DESCRIPTION

LOCKTON 430-SC, 530 cylinders are a commercial grade 6pin solid brass cylinder, Suitable for locks requiring an Australian 530 Cylinder **PRODUCT SPECIFICATION**

- · Made of Solid Brass
- Satin chrome finish
- C4 6 pin with 2 x keys (Keyed Versions)
- · Available in KA (key alike) or ALB (Less barrel top loaded ready for a restricted barrel)
- · Suitable for restricted inline key systems



Art.	Туре
430-SC-KA1	KA1 (keyed alike 1)
430-SC-ALB	ALB (all less barell)

LOCK CYLINDER - PD CYLINDER Art ID: 440-1-SC

PRODUCT DESCRIPTION

LOCKTON 440-1-SC cylinders are a commercial grade 6pin solid brass cylinder, Suitable for locks requiring a Commercial PD-8221 Cylinder

PRODUCT SPECIFICATION

- · Made of Solid Brass
- · Satin chrome finish
- C4 6 pin with 2 x keys (Keyed Versions)
- Available in KA (key alike) or ALB (Less barrel top loaded ready for a restricted barrel)
- Suitable for restricted inline key systems



Art.	Туре
440-1-SC-KA1	KA1 (keyed alike 1)
440-1-SC-ALB	ALB (all less barrel)

LOCK CYLINDER - TE2 PD CYLINDER Art ID: 440-2-CP-KA1

PRODUCT DESCRIPTION

LOCKTON 440-2-CP cylinders are a commercial grade 5pin solid brass cylinder, Suitable for locks requiring a Commercial PD-8221 Cylinder on the popular TE2 Keyway

PRODUCT SPECIFICATION

- · Made of Solid Brass
- Satin chrome finish
- TE2 5 pin with 2 x keys
- · Available in KA (key alike)



Art.	Туре
440-2-CP-KA1	KA1 (keyed alike 1)

LOCK CYLINDER - DOUBLE EURO LAZY - 5-Pin Art ID: 495-3-CP

LOCKTON 495-3-CP, EURO Screen door cylinders are a 5pin C4 cylinder, Suitable for use in screen door locks that require a EURO Floating cam cylinder. Easy to RE-KEY with removable top cap.

PRODUCT SPECIFICATION

- Chrome Plate finish
- C4 5pin with 2 x kevs
- · Available in KA (key alike)or KD (Keyed to Differ)
- Quick Re-Key cylinder
- Suitable for screen door locks

Art.	Type
495-3-CP-KD	KD (keyed differ)
495-3-CP-KA1	KA1 (keyed alike 1)
495-3-CP-KA2	KA2 (keyed alike 2)



DOUBLE EURO LAZY 5-Pin BOX of 10 LOCK CYLINDERS Art ID: 495-3-CP-KAR

PRODUCT DESCRIPTION

LOCKTON 495-3-CP, EURO Screen door cylinders are a 5pin C4 cylinder, Suitable for use in screen door locks that require a EURO Floating cam cylinder. Easy to RE-KEY with removable top cap.

PRODUCT SPECIFICATION

- · Chrome Plate finish
- · C4 5pin with 2 x keys
- KA-R (Keyed Alike random groups of 10)
- Quick Re-Key cylinder
- · Suitable for screen door locks



LOCK CYLINDER - DOUBLE EURO FIXED - 5-Pin Art ID: 495-1-CP

PRODUCT DESCRIPTION

LOCKTON 495-1-CP, EURO cylinders are a 5pin C4 cylinder, Suitable for use in locks that require a EURO fixed cam cylinder. Easy to RE-KEY with removable top cap.

- · Chrome Plate or Satin chrome finish
- C4 5pin with 2 x keys
- Available in KA (key alike) or KD (Keyed to Differ)
- · Quick Re-Key cylinder

Art.	Туре
495-1-CP-KD	KD (keyed differ)
495-1-CP-KA1	KA1 (keyed alike 1)
495-1-SC-KD	KD (keyed differ)





LOCK CYLINDER - TRILOCK Art ID: 490-TRI-CP

PRODUCT DESCRIPTION

LOCKTON 490-TRI, Tri-Lock cylinders are a 6pin C4 cylinder, Suitable for use in (Tri-Locks) when wanting to give the end user the convenience of 1 x C4 key to operate Numerous locks

PRODUCT SPECIFICATION

- · Chrome Plate finish
- C4 6pin with 2 x keys
- · Available in KA (key alike) or KD (Keyed to Differ)



Art.	Туре
490-TRI-CP-KD	KD (keyed differ)
490-TRI-CP-KA1	KA1 (keyed alike 1)
490-TRI-CP-KA2	KA2 (keyed alike 2)

LOCK CYLINDER - DBL EURO FIXED - 6-Pin Art ID: 496-1-CP

PRODUCT DESCRIPTION

LOCKTON 496-1-CP, EURO cylinders are a 6pin C4 cylinder, Suitable for use in locks that require a FIXED cam euro cylinder. Easy to RE-KEY with removable top cap.

PRODUCT SPECIFICATION

- · Chrome Plate finish
- C4 6pin with 2 x keys (Keyed Versions)
- Available in KA (key alike) or KD (Keyed to Differ) or ALB (Less Barrel)
- · Quick Re-Key cylinder
- Suitable for restricted key systems
- Fixed Cam



Art.	Туре
496-1-CP-KD	KD (keyed differ)
496-1-CP-KA1	KA1 (keyed alike 1)
496-1-CP-ALB	ALB (all less barrel)

LOCK CYLINDER - SINGLE EURO FIXED - 6-Pin Art ID: 496-2-CP

PRODUCT DESCRIPTION

LOCKTON 496-2-CP, Half EURO cylinders are a 6pin C4 cylinder, Suitable for use in locks that require a FIXED cam half euro cylinder.
Easy to RE-KEY with removable top cap.

PRODUCT SPECIFICATION

- Chrome Plate finish
- C4 6pin with 2 x keys (Keyed Versions)
- Available in KA (key alike) or KD (Keyed to Differ) or ALB (Less Barrel)
- Suitable for restricted key systems
- Fixed Cam



Art.	Туре
496-2-CP-KD	KD (keyed differ)
496-2-CP-KA1	KA1 (keyed alike 1)
496-2-CP-ALB	ALB (all less barrel)

LOCK CYLINDER - DBL EURO LAZY - 6-Pin Art ID: 496-3-CP

PRODUCT DESCRIPTION

LOCKTON 496-3-CP, EURO Screen door cylinders are a 6pin C4 cylinder, Suitable for use in screen door locks that require a EURO Floating cam cylinder. Easy to RE-KEY with removable top cap.

PRODUCT SPECIFICATION

- · Chrome Plate finish
- C4 6pin with 2 x keys (Keyed Versions)
- · Available in KA (key alike) or ALB (Less Barrel)
- · Quick Re-Key cylinder
- · Suitable for screen door locks
- · Suitable for restricted



Art.	Туре
496-3-CP-KA1	KA1 (keyed alike 1)
496-3-CP-ALB	ALB (all less barrel)

LOCK CYLINDER - HALF EURO FIXED - 6-Pin Art ID: 496-5-SC-KA1

PRODUCT DESCRIPTION

LOCKTON 496-5-SC, Half EURO fixed cam cylinders are a 6pin C4 cylinder, Suitable for use in fixed cam locks that require a Half EURO Fixed cam cylinder.

PRODUCT SPECIFICATION

- Satin Chrome finish
- C4 6pin with 2 x keys
- Available in KA (key alike)
- Quick Re-Key cylinder
- Suitable for restricted



Art.	Туре
496-5-SC-KA1	KA1 (keyed alike 1)
496-5-SC-KD	KD (keved differ)

LOCK CYLINDER JIG - Suit LOCKTON EURO Cylinders Art ID: 496-JIG

PRODUCT DESCRIPTION

LOCKTON "496-JIG" is made to suit the LOCKTON range of LOCKTON EURO cylinders like the 496-1-CP-ALB fixed cam euro cyls less barrel top loaded.

The Jig allows you to remove the barrel & or plastic sleeve to allow you to swap over barrels or insert a restricted barrel, without dropping all of the top springs and pins.

- · Made of plastic
- · Accepts the range of LOCKTON euro cylinders



Art.	Туре
496-JIG	EURO CYLINDER JIG









SMART KEYPAD - Wide - With Fingerscan

PRODUCT DESCRIPTION

LOCKTON 'E-Series' Wide Smart Keypad with Fingerprint, Digital PIN Code, RFID Tag and Mobile App Functionality

- The stand-alone design and ease of installation will open more opportunities on job sites
- This Smart keypad comes with a built-in single door controller, saving costs on material, labour and additional components
- Designed with a market standard footprint to upgrade smart functionality on existing keypads and readers
- Compatible with the majority of electric strikes, maglocks and other access control mediums on the market
- IP67 Rating on keypad means it can be installed in almost any application
- Easily use and manage the keypad via TTLOCK Phone App. Open the Lock, Add Users, Issue Temporary Codes and lots more
- More Smart keypads / Doors can be added using the TTLock platform
- Add up to 2600 x Users
- Fingerprint sensing area is ergonomically located at the top of the keypad to naturally read a thumb print for quick entry
- Optional G2 & G3 Gateway accessories allow for remote access and control of lock via internet Bluetooth E-keys: Unlimited

Supplied with:

 1 x Installation Pack (4 x Screws, 4 x Wall Plugs &1 x Allen Key)



• 2 x LOCKTON E-Series RFID Tags



Art ID. SKP-W1-FS



3-YEAR WARRANTY

IP67 RATING

PRODUCT SPECIFICATION

- Finish: Grey Body with Black Keypad & Sensing Areas
- Dimensions (W x H x D): 80 x 126 x 19mm
- Supporting Systems: Android 4.3 / iOS 7.0 & Above
- Stand-by Current: 28mA
- Operating Current: ≈ 1A
- Power Supply: DC 12V
- IP Rating: IP67
- RFID Tag Capacity: 2000
- PIN Code Capacity: 500
- Fingerprint Capacity: 100

SMART KEYPAD - Narrow - With FingerscanPRODUCT DESCRIPTION

LOCKTON 'E-Series' Narrow Smart Keypad with Fingerprint, Digital PIN Code, RFID Tag and Mobile App Functionality

- The stand-alone design and ease of installation will open more opportunities on job sites
- This Smart keypad comes with a built-in single door controller, saving costs on material, labour and additional components
- Designed with a market standard footprint to upgrade smart functionality on existing keypads and readers
- Compatible with the majority of electric strikes, maglocks and other access control mediums on the market
- IP66 Rating on keypad means it can be installed in almost any application
- Easily use and manage the keypad via TTLOCK Phone App. Open the Lock, Add Users, Issue
 Temporary Codes and lots more
- More Smart keypads / Doors can be added using the TTLock platform
- Add up to 1350 x Users
- Fingerprint sensing area is ergonomically located at the bottom of the keypad to naturally read a
 thumb print for quick entry.
- $\bullet \qquad \text{Optional G2 \& G3 Gateway accessories allow for remote access and control of lock via internet} \\$

Supplied with:

- 1 x Installation Pack (4 x Screws, 4 x Wall Plugs & 1 x Allen Key)
- 1 x IP66 Kit (45g Elec. Wiring Sealant)
- 1 x Instruction Manual
- 2 x LOCKTON E-Series RFID Tags



Art ID. SKP-N1-FS



3-YEAR WARRANTY IP66 RATING

- Finish: Silver body with Black keypad/sensing areas
- Dimensions (W x H x D): 43.5 x 148 x 22mm
- Supporting Systems: Android 4.3 / iOS 7.0 & Above
- Stand-by Current: 84mA
- Operating Current: ≈ 150mA
- Power Supply: DC 12V
- IP Rating: IP66
- RFID Tag Capacity: 1000
- PIN Code Capacity: 250
- Fingerprint Capacity: 100
- Bluetooth E-keys: Unlimited



Smart Door Lock Art. ELEV36



Convenient 6 Ways to Unlock!







Pin Code



RFID Tag



Key Override



App / BT





Versatile

ELEV36 Can be ordered to suit Hinged or Sliding doors.

Suits:

- Backsets 25mm-70mm
- Door Thickness 28-50mm
- Pitch 85mm





IP66 Rating

IP66 rating on external handles means this lock can be installed in most applications.





6-Pin C4 rekeyable Half-Euro Cylinder that can be converted to a restricted profile if required.



Sliding Door Lock kit



Control

ELEV36 operates on the TTLock platform. Use the phone app to, Open the Lock, Add Users, Issue Temporary Codes + Lots More. Manage & Add up to 300 users.



Secure & Easy Operation

The ELEV36 - Smart Euro Mortice Lock has double point locking & retrofits existing mortice locks.



LOCKING

Latch automatically locks when the door is closed.



DEADLOCKING

The Bolt can be thrown by raising the Lever for increased security.



-Latch

-Bolt



UNLOCKING

After unlocking, using the lever retracts the latch & the bolt in a single operation.



ELEV36 - IN THE BOX:




Fitting Templates & Instruction Manual



4x AAA Batteries
















'E-Series' Optional STRIKE PLATE 'Sliding' (For Retrofit 29mm Width)



PRODUCT DESCRIPTION

LOCKTON Art. SMLSTR-29-SLD 'E-Series' Sliding Smart Mortice Lock Retrofit Strike Plate.

This Strike plate will suit any Sliding Door Mortice Lock in the 'E-Series' Smart Range.


The plate is designed to retrofit over previous installations.

The plate is also universally handed to suit any installation configuration.

PRODUCT SPECIFICATION

Art ID. SMLSTR-29-SLD

Face Plate Dimensions (L x W): 190 x 29mm



'E-Series' Optional 'Sliding' FACE PLATE 'Sliding' (270 x 25mm)



PRODUCT DESCRIPTION

LOCKTON Art. SMLFP270-25-SLD 'E-Series' Sliding Smart Mortice Lock Retrofit Face Plate.

This Face plate will suit any Sliding Door Mortice Lock in the 'E-Series' Smart

The plate is designed to retrofit over previous installations.

The plate is also universally handed to suit any installation configuration.

PRODUCT SPECIFICATION

Art ID. SMLFP270-25-SLD

Face Plate Dimensions (L x W): 270 x 25mm

270mm

'E-Series' Optional 'Sliding' FACE PLATE 'Sliding' (270 x 15mm)



PRODUCT DESCRIPTION

LOCKTON Art. SMLFP270-15-SLD 'E-Series' Smart Mortice Lock Face Plate

This Face plate is designed to help retrofit new ELEV36 locksets over previous installations of other narrow stile locks in the market.

The 15mm face plate width extends the versatilty & application of ELEV36 to Narrow aluminium doors or Sliding doors with weather resistant profiles.

PRODUCT SPECIFICATION

Art ID. SMLFP270-15-SLD

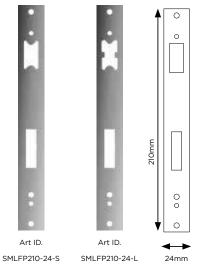
Face Plate Dimensions (L x W): 270 x 15mm

Suits: 20 - 45 Backset 'E-Series' Sliding Mortice Locks









'E-Series' Optional FACE PLATE (210 x 24mm)



PRODUCT DESCRIPTION

Art ID. SMLFP210-24-S - Suits *SHORT* Backset (25,28,30mm) Art ID. SMLFP210-24-L - Suits *LONG* Backset (35mm - 70mm)

This Face plate is designed to help retrofit new ELEV36 Hinged locksets over previous installations of 'OPTIMUM/ ENDURO' Euro mortice locks.

Using this face plate means no additional modification is required to fit the Smart Euro Mortice Lock & no modification is needed for the strike location.

PRODUCT SPECIFICATION

• Face Plate Dimensions (L x W): 210 x 24mm



SMLFP240-25-S

SMLFP290-25-S

Art ID. SMLFP240-25-L

'E-Series' Optional FACE PLATE (240 x 25mm)

Art ID. SMLFP240-25-L

- Suits Smart Mortice Lock Backset (35mm - 70mm) Art ID. SMLFP240-25-S

- Suits Smart Mortice Lock Backset (25.28.30mm)



Art ID. SMLFP260-25-L

'E-Series' Optional FACE PLATE (260 x 25mm)

Art ID. SMLFP260-25-L

- Suits Smart Mortice Lock Backset (35mm - 70mm)

Art ID. SMLFP260-25-S

- Suits Smart Mortice Lock Backset (25,28,30mm)

Art ID. SMLFP260-25-S



Art ID. SMLFP290-25-L

'E-Series' Optional FACE PLATE (290 x 25mm)

Art ID. SMLFP290-25-L

- Suits Smart Mortice Lock Backset (35mm - 70mm)

Art ID. SMLFP290-25-S

- Suits Smart Mortice Lock Backset (25,28,30mm)

Retrofit



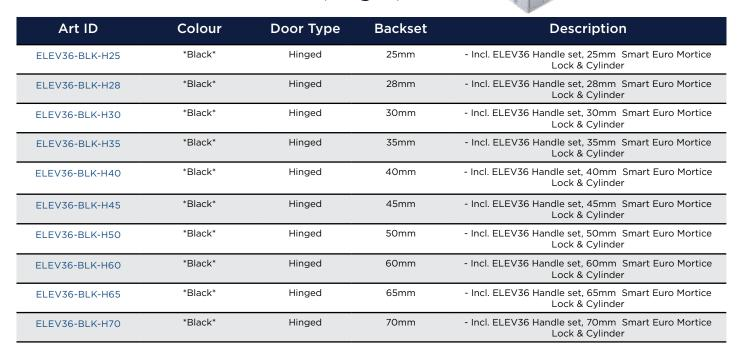
Art ID. SMLSTR-29



LOCKTON

ELEV36 BLACK RANGE

'E-Series' SMART DOOR LOCK - (Hinged) *Black*



'E-Series' SMART DOOR LOCK - (Sliding) *Black*



Art ID	Colour	Door Type	Backset	Description
ELEV36-BLK-S20	*Black*	Sliding	20mm	- Incl. ELEV36 Handle set, 20mm Smart Euro Mortice Lock & Cylinder
ELEV36-BLK-S28	*Black*	Sliding	28mm	- Incl. ELEV36 Handle set, 28mm Smart Euro Mortice Lock & Cylinder
ELEV36-BLK-S35	*Black*	Sliding	35mm	- Incl. ELEV36 Handle set, 35mm Smart Euro Mortice Lock & Cylinder
ELEV36-BLK-S45	*Black*	Sliding	45mm	- Incl. ELEV36 Handle set, 45mm Smart Euro Mortice Lock & Cylinder





ELEV36 SILVER RANGE

Finish

'E-Series' SMART DOOR LOCK - (Hinged) *Silver*



'E-Series' SMART DOOR LOCK - (Sliding) *Silver

Art ID	Colour	Door Type	Backset	Description
ELEV36-SIL-S20	*Silver*	Sliding	20mm	- Incl. ELEV36 Handle set, 20mm Smart Euro Mortice Lock & Cylinder
ELEV36-SIL-S28	*Silver*	Sliding	28mm	- Incl. ELEV36 Handle set, 28mm Smart Euro Mortice Lock & Cylinder
ELEV36-SIL-S35	*Silver*	Sliding	35mm	- Incl. ELEV36 Handle set, 35mm Smart Euro Mortice Lock & Cylinder
ELEV36-SIL-S45	*Silver*	Sliding	45mm	- Incl. ELEV36 Handle set, 45mm Smart Euro Mortice Lock & Cylinder





'E-Series' (Euro Narrow Leverset) SMART DOOR LOCK (Hinged Door w/ KNOBS)

PRODUCT DESCRIPTION

LOCKTON 'E-Series' Narrow Smart Door Lock with Fingerprint, Digital PIN Code, RFID Tag and Mobile App functionality.

 Designed for hinged door installations where a smaller turn knob is better suited than the full lever. For example when Architectural Push / Pull Handles have been fitted to the door.

SUPPLIED WITH:

- 1 x ELEV36 Smart Lock Handle Set
- 1 x Art. ELEV36-SLHD Set
- 2 x RFID Key Fobs
- 4 x Screw/Spindle Packs for varying door thicknesses
- 4 x AAA Batteries
- 1 x Smart Euro Mortice Lock (ordered to desired backset from dropdown)
- 1 x 6-pin C4 Half-Euro Cylinder
- 1 x Fitting Template
- 1 x Instruction Manual









'E-Series' SMART DOOR LOCK - (Hinged w/ KNOB) *Silver*

Art ID	Colour	Door Type	Backset	Description
ELEV36-SIL-HK25	*Silver*	Hinged	25mm	- Incl. ELEV36 Handle set, 25mm Smart Euro Mortice Lock & Cylinder
ELEV36-SIL-HK28	*Silver*	Hinged	28mm	- Incl. ELEV36 Handle set, 28mm Smart Euro Mortice Lock & Cylinder
ELEV36-SIL-HK30	*Silver*	Hinged	30mm	- Incl. ELEV36 Handle set, 30mm Smart Euro Mortice Lock & Cylinder
ELEV36-SIL-HK35	*Silver*	Hinged	35mm	- Incl. ELEV36 Handle set, 35mm Smart Euro Mortice Lock & Cylinder
ELEV36-SIL-HK40	*Silver*	Hinged	40mm	- Incl. ELEV36 Handle set, 40mm Smart Euro Mortice Lock & Cylinder
ELEV36-SIL-HK45	*Silver*	Hinged	45mm	- Incl. ELEV36 Handle set, 45mm Smart Euro Mortice Lock & Cylinder
ELEV36-SIL-HK50	*Silver*	Hinged	50mm	- Incl. ELEV36 Handle set, 50mm Smart Euro Mortice Lock & Cylinder
ELEV36-SIL-HK60	*Silver*	Hinged	60mm	- Incl. ELEV36 Handle set, 60mm Smart Euro Mortice Lock & Cylinder
ELEV36-SIL-HK65	*Silver*	Hinged	65mm	- Incl. ELEV36 Handle set, 65mm Smart Euro Mortice Lock & Cylinder
ELEV36-SIL-HK70	*Silver*	Hinged	70mm	- Incl. ELEV36 Handle set, 70mm Smart Euro Mortice Lock & Cylinder



'E-Series' SMART DOOR LOCK - (Hinged w/ KNOB) *Black*

Art ID	Colour	Door Type	Backset	Description
ELEV36-BLK-HK25	*Black*	Hinged	25mm	- Incl. ELEV36 Handle set, 25mm Smart Euro Mortice Lock & Cylinder
ELEV36-BLK-HK28	*Black*	Hinged	28mm	- Incl. ELEV36 Handle set, 28mm Smart Euro Mortice Lock & Cylinder
ELEV36-BLK-HK30	*Black*	Hinged	30mm	- Incl. ELEV36 Handle set, 30mm Smart Euro Mortice Lock & Cylinder
ELEV36-BLK-HK35	*Black*	Hinged	35mm	- Incl. ELEV36 Handle set, 35mm Smart Euro Mortice Lock & Cylinder
ELEV36-BLK-HK40	*Black*	Hinged	40mm	- Incl. ELEV36 Handle set, 40mm Smart Euro Mortice Lock & Cylinder
ELEV36-BLK-HK45	*Black*	Hinged	45mm	- Incl. ELEV36 Handle set, 45mm Smart Euro Mortice Lock & Cylinder
ELEV36-BLK-HK50	*Black*	Hinged	50mm	- Incl. ELEV36 Handle set, 50mm Smart Euro Mortice Lock & Cylinder
ELEV36-BLK-HK60	*Black*	Hinged	60mm	- Incl. ELEV36 Handle set, 60mm Smart Euro Mortice Lock & Cylinder
ELEV36-BLK-HK65	*Black*	Hinged	65mm	- Incl. ELEV36 Handle set, 65mm Smart Euro Mortice Lock & Cylinder
ELEV36-BLK-HK70	*Black*	Hinged	70mm	- Incl. ELEV36 Handle set, 70mm Smart Euro Mortice Lock & Cylinder



THIS AT

Smart Door Lock Art. ELEV64











LOCKTON 'E-Series' Smart Door Lock supports:

- Fingerprints
- Digital PIN Codes
- Mobile App functionality
- Suitable for Domestic and Office applications
- Retrofits most residential and commercial **Knobsets and Leversets**
- Optional G2 Gateway accessory allows for Remote access and control of lock via WiFi



PRODUCT SPECIFICATION

- Finish: Black or Silver
- Suitable door thickness: 35 50 mm
- Adjustable 60/70 mm Backset Latch
- Power Supply: 4 x AAA Alkaline Batteries
- Battery Life: Approx. 10,000 openings
- Safe Working Temperature: -20 to 50 Degrees Celsius



ELEV64 - GATEWAY OPTIONS

Gateways extends the functionality of your E-Series locks by giving the administrator Control to access remotely, from anywhere in the world!

LOCKTON 'E-Series' BRIDGE - Gateway

PRODUCT DESCRIPTION





Art ID. G2-GATE Art ID. G3-GATE

Optional Gateway designed to suit LOCKTON ELEV64 Smartlock. The GATE enables communication with your Smartlock, allowing you to Change PIN Codes, Add Fingerprints, Create Temporary PIN Codes, Review Audit Trails and other management tasks from anywhere with an Internet connection via the TT Lock App. Purpose built for installation in commercial environments or where a strong Wifi connection can't be achieved.

PRODUCT SPECIFICATION

- Dimensions: 70 x 70 x 26 mm
- Network (G3-GAte): RJ45 (Ethernet)
- Network (G2-GATE): WiFi 2.4G
- Power Interface: Type-C USB
- Power Input: DC 5V/500 mA





Art. ELEV64-DEAL-PKG-2

ELEV64 DEALER PACKAGE - Display Stand & 4 x ELEV64 Smart Locks & G2-GATE

PRODUCT DESCRIPTION

The LOCKTON 'E-Series' ELEV64 DEALER PACKAGE.

Package contains

1 x LOCKTON 'E-Series' ELEV64 Dealer Display Stand (with fully functioning ELEV64 Smart Door Lock)
2 x Art. ELEV64-SIL 'E-Series' Smart Door Lock (Silver)
2 x Art. ELEV64-BLK 'E-Series' Smart Door Lock (Black)
1 x Art. G2-GATE 'E-Series' G2 Gateway for connecting
ELEV64 to WiFi Network

Scan to see the ELEV64 DISPLAY PACKAGE



PRODUCT SPECIFICATION

Package Size: 6 Piece (as specified above)



Art. PS-REC-TNC-BLK

LOCKTON - SCAR PLATE (RECTANGLE 225x69mm) - CUT-OUT: Round 54 mm Dia.

PRODUCT DESCRIPTION

This LOCKTON Scar Plate is designed to patch and cover up drill holes and installation points on a variety of domestic entry locksets (see compatibility below).

This plate is also designed to retrofit the LOCKTON Art. ELEV64 to provide a neat and well presented installation.

PRODUCT SPECIFICATION

- Dimensions (L X W X T): 225 x 69 x 1.2 mm
- Hole Cut-out Diameter: 54 mm
- Pack Quantity: 1 x Plate
- Compatibility: Gainsborough Trilock, Lockwood Nexion and Lane Corvan

LOCKTON - SCAR PLATE (ROUND 75mm Dia.) - CUT-OUT: Round 54 mm Dia.



PRODUCT DESCRIPTION
This LOCKTON Scar Plate is designed to patch and cover-up drill holes and installation points of most domestic/commercial knobsets and leversets.

This plate is also designed to retrofit the LOCKTON Art. ELEV64 to provide a neat and well presented installation.

- PRODUCT SPECIFICATION
- Plate Diameter: 75 mm
- Thickness: 1.2 mm
- Hole Cut-Out Diameter: 54 mm
- Pack Quantity: 1 x Plate

LOCKTON - SCAR PLATE (ROUND 85mm Dia.) - CUT-OUT: Round 54 mm Dia.



Art. **PS-RND-85-SS**Art. **PS-RND-85-SS-BLK**

PRODUCT DESCRIPTION

This LOCKTON Scar Plate is designed to patch and cover-up drill holes and installation points of most domestic/commercial knobsets and leversets.

This plate is also designed to retrofit the LOCKTON Art. ELEV64 to provide a neat and well presented installation.

PRODUCT SPECIFICATION

- Plate Diameter: 85 mm
- Thickness: 1.2 mm
- Hole Cut-out Diameter: 54 mm
 Pack Quantity: 1 x Plate
- Pack Quantity: 1 x Plate

Art. **PS-RND-75-SS**

Art. **PS-RND-75-SS-BLK**





Hinged Security Screen Doors

The LOCKTON Art. SGHI Hinged Screen Door locks are a great alternative to many other screen door locks on the market and will retro fit existing locks like the MKII. It is a high quality product that comes with all fixing components.







10 YEAR WARRANTY EVERYDAY LOW PRICE!

Art ID. SGHI-BL

10 YEAR WARRANTY EVERYDAY LOW PRICE!

Art ID. SGHI-PR

10 YEAR WARRANTY EVERYDAY LOW PRICE!

Art ID. SGHI-BR

Security Door Closers



10 YEAR WARRANTY EVERYDAY LOW PRICE!

Art ID. SGHI-WH



'Premium' Door Closer EVERYDAY LOW PRICE!

'Traditional' Door Closer

Sliding Security Screen Doors

EVERYDAY LOW PRICE!

The LOCKTON Art. SGSL Sliding Security Screen Door locks are a great alternative to many other screen door locks on the market and will retro fit existing similar style locks. It is a high quality product that comes with all fixing components.



Security Screen Door Cylinders



BOX of 10 - LOCK CYLINDERS - DBL EURO LAZY 5-Pin KAR (KA RANDOM)

EVERYDAY LOW PRICE!

PRODUCT SPECIFICATION

- Chrome Plate finish
- Configuration: KAR (Keyed Alike Random)
- C4 5pin with 2 x keys
- Cylinder Profile: C4 (LW4)
- Also available in KA (Keyed Alike) or KD (Keyed to Differ)
- Quick Re-Key cylinder
- Suitable for screen door locks
- Cylinder Length: 62 mm
- Barrel Length: 31 mm

Art ID. 495-3-CP-KAR





Digital Lock Art. MDL2100









8000 Code

LOCKTON 'Essentials' MECHANICAL DIGITAL LOCK - with Hold Back Function

Art ID. MDL2100

PRODUCT DESCRIPTION

- LOCKTON 'Essentials' Mechanical Digital Lock designed for access control in Domestic and low traffic Commercial spaces.
- Designed to retrofit over most existing Digital Locks on the market
- Suitable for left and right handed doors.
- Ease of installation with no batteries required.
- Code change is quick and easy to achieve
- Simple and ergonomic push button design.
- Internal lever set to always open for ease of egress.
- Holdback function allows the latch to be held in the open position if required for ease of egress.
- Comes supplied with 60 mm backset Deadlatch.
- Optional 70 mm backset Deadlatches also available.

PRODUCT SPECIFICATION

- Finish: Satin Chrome
- Suits Door Thickness: 35 50 mm
- Number of Code Combinations: 8,000



KEY TAGS

Key Tag Containers



Art ID. KTID5-D140

KEY TAG BARREL -140 KEY TAGS

PRODUCT DESCRIPTION

- Round & Clear Plastic Barrel
- 140 x Key Tags Assorted Colours

PRODUCT SPECIFICATION:

- KEY TAG = 54 mm x 28 mm
- SPLIT RING = 25 mm Diameter
- 20 x White
- 20 x Blue
- 20 x Yellow
- 20 x Green
- 20 x Orange
- 20 x Purple

Key Tag Refills



KEY TAGS INDIVIDUAL COLOUR - Pkt of 20


PRODUCT DESCRIPTION

- See-Through Coloured Plastic
- Individual colour
- Packet of 20



PRODUCT SPECIFICATION:

- KEY TAG = 54 mm x 28 mm
- SPLIT RING = 25 mm Diameter





Art ID. KTID5-D175

KEY TAG JAR -175 KEY TAGS

PRODUCT DESCRIPTION

- Cylindrical & Clear Plastic Jar
- 175 x Key Tags Assorted Colours

PRODUCT SPECIFICATION:

- KEY TAG = 54 mm x 28 mm
- SPLIT RING = 25 mm Diameter
- 25 x White
- 25 x Blue
- 25 x Yellow
- 25 x Green
- 25 x Orange
- 25 x Purple
- 25 x Red



Art ID. KTID5-RF70

KEY TAG REFILL -Asst. Colours - 70 KEY TAGS PRODUCT DESCRIPTION

PRODUCT DESCRIPTION

- Refill Pack for LOCKTON Key Tag Displays
- 70 x Key Tags Assorted Colours

PRODUCT SPECIFICATION:

- KEY TAG = 54 mm x 28 mm
- SPLIT RING = 25 mm Diameter
- 10 x White
- 10 x Blue
- 10 x Yellow
- 10 x Green
- 10 x Orange
- 10 x Purple
- 10 x Red



Art ID. KTID5-D420

KEY TAG HOPPER *PERSPEX* -420 KEY TAGS

PRODUCT DESCRIPTION

- Large Clear Perspex Hopper
- Hopper Dimensions

(H x D x W): 310 x 180 x 200 mm

- Eye Catching Display
- Hopper Holds 210 Tags
- Supplied with 420 Tags Total

PRODUCT SPECIFICATION:

- KEY TAG = 54 mm x 28 mm
- SPLIT RING = 25 mm Diameter
- 60 x White
- 60 x Blue
- 60 x Yellow
- 60 x Green
- 60 x Orange60 x Purple
- 60 x Red

Art ID. KTID5-RF175

KEY TAG REFILL -Asst. Colours - 175 KEY TAGS

PRODUCT DESCRIPTION

- Refill Pack for LOCKTON Key Tag Displays
- 175 x Key Tags Assorted Colours

PRODUCT SPECIFICATION:

- KEY TAG = 54 mm x 28 mm
- SPLIT RING = 25mm Diameter
- 25 x White
- 25 x Blue
- 25 x Yellow
- 25 x Green
- 25 x Orange25 x Purple
- 25 x Red



>>>SGT is all about Solutions

Solutions to everyday problems that the modern locksmith faces.

Solutions that make getting the job done quicker & easier.


Solutions that work!

SCAN TO SEE THE >>>SGT RANGE ON













SOFTWARE LIFE LONG FREE UPDATES



HOMESCREEN

Super easy navigation & Intuitive function selection.

CUT KEYS

Select by Manufacturer, Make, Model or by Key Profile.

- Input cuts
- Decode keys
- Cut by code
- Partial cuts code search



TRACE DUPLICATION

Quickly trace any key without finding the correct key profile







CUSTOMISE KEY PROFILE

Create your own key profiles for Edge, External & Internal laser keys



ALL KEYS LOST

Huge inbuilt key code database to search by key code

Art ID. XCUT



TECHNICAL SPECIFICATIONS

Dimensions:	W 251 mm x D 421 mm x H 318 mm
Working Humidity:	10~90%
Working Temperature:	-5~40 degrees
Cutter Max. Speed:	12,000 RPM
Tablet Screen Resolution:	1024 x 600
Battery Capacity:	55.5 Wh
Minimum Power Consumption:	150 W
Adapter Voltage:	Input: 100~240V / Output: 26V DC
Weight:	17kg (Net.)
Support Wifi Updates:	Yes
Free Updates:	Yes
Removeable Safety Cover:	Yes
Adjustable screen angle:	Yes
Tibbe jaw:	Yes
Sx9 jaw:	Yes



KEY PROGRAMMER?

NOW YOU CAN HAVE ONE IN **EVERY VAN!**

COMPACT

SMALLER FOOTPRINT & VAN BENCH FRIENDLY CARRY CASE

SIZE COMPARISON



ART ID. XT-ELITE-AUS



ART ID. XT-ELITE-IK-AUS

POWERFUL

AS FEATURE RICH AND NEARLY AS **POWERFUL AS ITS BIG BROTHER** (ELITE-AUS)

ECONOMICAL

56% SAVING OVER ELITE-AUS **SAVING \$1700 MEANS** YOU CAN HAVE AN **ELITE-IK IN ALL YOUR VANS**

12 MONTHS UPDATES & SRS+ **INCLUDED!**

26cm



PACKING LIST

- 1 x Main Cable
- 1 x OBD-II Adapter
- 1 x USB Cable
- 1 x ELITE-IK-AUS Tablet
- 1 x Charger
- 1 x Mini USB to USB Type-C
- 1 x Compact Tool Case
- 1 x Quick Start Guide
- 1 x Certificate of Quality

Art ID. XT-ELITE-IK-AUS





TECHNICAL COMPARISON

Features	X-Tool Elite-IK	X-Tool Elite
Operating System	Android version 10	Android 5.1
Processor	2GHz Quad core	1.8GHz Quad core
Memory	2GB RAM - 32GB standard with SD card expansion	2GB RAM, 64GM ROM
Display	7.0-inch touch screen with 1024 × 600 resolution	8.0-inch touch screen with 1024 × 768 resolution
Connectivity	USB/Wi-Fi/Wired	USB/Wi-Fi/Bluetooth
Sensors	Gravity sensor, light sensor	Gravity sensor
Auto Input/Output	Microphone, dual speakers	Microphone, speakers
Power and Battery	5000mAh, 3.65V lithium-polymer battery	3.7V, 10,000mAh Lithium-ion Battery
Power Voltage	5V	3.7V
Power Consumption	8W	36W
Operating Temperature	-20 to 60°(-4 to 140°)	-20 to 50°(-4 to 126°)
Storage Temperature	-40 to 70°(-40 to 158°)	-20 to 60°(-4 to 140°)
Humidity	<90%	<90%
Dimension (L*W*H)	249*142*33.5 mm	275*183*33.9 mm







OR INCREASE YOUR AUTO FOOTPRINT

AUTOMOTIVE BUNDLE

- SETUP MORE AUTO VANS!!





1. KEY & REMOTE PROGRAMMING



XTOOL Elite IK is an Extremely Powerful & Compact Diagnostic Key & Remote Programming Machine.



The Elite IK is a smaller, more economical alternative to the ELITE with a near equivalent level of power and functionality.

It is capable of programming the majority of Vehicle types from 1996-

It does not require Tokens to program Keys & Remotes.

Regular updates are available as they are rolled out and the unit is

XTOOL supports the following situations:

- Lost Keys
- Additional Keys
- Remote programming
- Pin code reading
- Pin code calculators
- Read + Clear fault codes
- Data recording & Screenshots



2. KEY DUPLICATION & CODE CUTTING



The XTOOL X-CUT is a powerful Code Machine dedicated to cutting Automotive Keys.



It has been developed to cut:

- Edge Keys
- Laser Keys
- Half Keys
- Aluminium Keys
- Crucifix Keys (with purchase of XCUT.007 Key vice)
- Tibbe Keys (with purchase of XCUT.006 Key vice)

The integrated touch screen display enables easy navigation and function selection with its intuitive design.

Key cutting is simplified and streamlined with the options of cutting via Manufacturer, Model or Key Profile with more profiles and vehicles being consistently added via Free Updates.

The software platform also comes with a massive key code database that simplifies the All Keys Lost process.

Trace Duplication function takes the guess work out of making an extra key without having to search for the correct profile and precisely decodes the original key.

Create your own key profiles for the machine via the Customise Key


Profile function and create profiles for Edge and Laser keys.

The onboard re-chargeable battery unit has the ability to cut up to 40+keys without any external power connection.



3. REMOTE GENERATION, **TRANSPONDER GENERATION & KEY CLONING**







Transponder Cloning & Generation

Texas Crypto DST+ - H key Clone Megamos Crypto - 8C

Fixed Code - ID11, 12, 33, 40, 41, 42, 43, 44 Texas Fixed - 4C

Megamos Crypto - 8E

Texas Crypto - 4D - (ID60- 71)
Texas Crypto - Toyota 'G'
Texas Crypto DST - 70/83 (80 bit)

Philips Crypto - ID46 Philips Crypto 2 - ID47,49 (Clone some) Megamos Crypto - ID48 (96 bit)

+ Advanced Transponder editing functions external power connection.



4. FLIP KEY BLADE KITS x 3

'Must Have' Kits for providing KEYDIY or XHORSE remote



Art.ld Labelled Case 1x KD-KEY2-DEAL-PKG

- 2rd Tier Range of 20 x KEYDIY Flip Key Blades (1 of each) organised in a Art.ld Labelled Case 1x Art ID: KD-KEY3-DEAL-PKG

- 3rd Tier Range of 17 x KEYDIY Flip Key Blades (1 of each) organised in a Art.Id Labelled Case



5. UNIVERSAL TP KEY HEADS x5

KEYDIY Universal Transponder Key Head. This key head is a great all-in-one solution for quickly making a complete transponder key for a customer and reducing stock holding on key heads and shells. With a simple design for the transponder chip and a singular roll pin for the key blade, job time is drastically reduced and key duplication greatly simplified.



6-9. UNIVERSAL REMOTE KEYS & SMART KEYS



Art. XK-B5-06-BSC

- REMOTE KEY WITH SEPERATE TRANSPONDER



Art. XE-DS-01-BSC


5x XE Series remotes

INTEGRATED REMOTE KEY



Art. XS-KF-01-BSC

2x XS Series remotes





Art. XH-TOY-XM-BSC

- TOYOTA/LEXUS SMART KEYS



10. UNIVERSAL TRANSPONDERS x10

10x XHSUP

The XHORSE Super Chip is an All-in-One Universal Transponder that works with Key Tool Max and other XHorse devices

Huge Range of Compatibility

Powerful Convenient

greatly simplified.



11. ROLL PINS

Roll Pins are used to fit Flip Key Blades to Automotive Remotes. These Roll Pins are compatible with both KEYDIY & XHORSE Flip Keys.



ORIGINAL LISHITOOLS



ORIGINAL LISHI was founded in the early 2000's.

Mr. Li the founder of these tools invented them in response to the needs of his locksmith friends and trainees.

ORIGINAL LISHI has grown from its humble origins to now be a large worldwide enterprise.

ORIGINAL LISHI is at the forefront of Automotive Lock Picking and Decoding technology, and more recently **ORIGINAL LISHI** have developed the LISHI Domestic Pick Range that has transformed the Locksmith Industry, Lock Picking Best Practices.

ORIGINAL LISHI have an extremely High Quality control and manufacturing processes to help ensure that each **ORIGINAL LISHI**Tools withstand the rigors of daily use and still provides years of service.

ORIGINAL LISHI Tools are guaranteed to do what they are designed to do!

EXCLUSIVE to



LISHI INLINE-L RANGE FOR OPPOSITE HANDED DOORS



Domestic Pick - C4 - 5 Pin - (Opposite Handing) *Anti-Glare* Art.LP-LW4-L-AG



Domestic Pick - C4 - 6 Pin - (Opposite Handing) *Anti-Glare* Art.LP-LW5-L-AG



Domestic Pick - TE2 - 5 Pin - (Opposite Handing) *Anti-Glare* Art.LP-TE2-L-AG



SCAN TO SEE THE FULL ORIGINAL LISHI RANGE



SGLOCKS are proud to exclusively distribute & represent the **ORIGINAL LISHI** Range in **AUSTRALIA & NEW ZEALAND.**

We Look forward to a long-standing relationship with **ORIGINAL LISHI** representing & training Locksmiths for many years to come.





COMPETE & WIN

TRAIN & LEARN

Face Off against the best!

Prove you are the best!

Improve your best!

Take a seat at the Competition Table during the EXPO, record a time & take a place on the Leaderboard!

The Prize for the LISHI Picking Competition run by SG is:

A set of 6 x 24k Carat Gold ORIGINAL LISHI

Domestic Picks to whoever TOPS the leaderboard





Founded in 2010, XHORSE is a rapidly growing technology company providing automotive security products and solutions.

Based in China they develop and produce all their products in house and are constantly researching and developing new and improved solutions for the automotive security market.

Their Key Tool Max has made waves here in Australia with its portability, functional design and universal Super Chip transponder that makes chip cloning a far more streamlined process whilst also reducing stock holdings.





ART NO. KTM-PRO

COME SEE THIS AT OQ MASTER COCKSHITHS 2024 EXPO

PRODUCT DESCRIPTION

The Key Tool Max Pro is a very Powerful & Completely Stand-Alone Remote/Transponder Machine.

This new variation includes an OBDII cable, eliminating the need to puchase the XHORSE M-OBD Dongle.

It also includes Battery test probes for testing voltage on a vehicles battery or the battery of a remote.

All existing purchased hardware like 8A Cable etc. can be combined with the new PRO version for existing KTM users that wish to upgrade.



ART NO. KTM-PRO



SCAN TO SEE THE KTM-PRO IN ACTION





SCAN TO SEE THE FULL XHORSE RANGE



KEY TOOL PLUS - ESSENTIAL

ART NO. KT-PLUS-ES

PRODUCT DESCRIPTION

The KEY TOOL PLUS - Essential is a great option for those wanting to upgrade there KTM whilst gaining much more expanded funtionality.

This variation we offer contains the most important & most needed core features for Locksmiths Day-to-day use.

The Essential tablet can be upgraded to the full version at anytime by purchasing the software upgrade.

By excluding the more Niche software components we are able to offer the KEY TOOL PLUS -Essential at a special entry level price point for those continuing their XHORSE Journey!

And our support staff look forward to the ability to assist via Teamviewer, included on the KT-PLUS-ES

Remote Generation

- Generate Remotes that are separate to the Transponder.
- Generate Remotes that are integrated with the Transponder.
- Generate Smart/Proximity Keys.
- Transponder Cloning & Generation

Cloning Compatibilty

- Texas Crypto DST+ H key Clone
- Megamos Crypto 8C
- Fixed Code ID11, 12, 33, 40, 41, 42, 43, 44
- Texas Fixed 4C
- Megamos Crypto 8E
- Texas Crypto 4D (ID60- 71)
- Texas Crypto Toyota 'G'
- Texas Crypto DST 70/83 (80 bit)
- Philips Crypto ID46
- Philips Crypto 2 ID47,49 (Clone some)
- Megamos Crypto ID48 (96 bit)
- + Advanced Transponder editing function

OBD Programming (Essentials version)

KEY TOOL PLUS supports over 20,000 car models worldwide. Easily select the car brands and car models on the immo programming interface by manufacturer name or A-Z word search.

* NOTE- BMW, MERCEDES & VW are not included in Essentials version





ART NO. KT-PLUS-ES

Immo Data Tool

For some cars, key programming cannot be achieved via OBD.

KEY TOOL PLUS comes with this utility to create a transponder from the vehicles eeprom file.

Use your existing eeprom reader to read the immo data, then use KEY TOOL Plus to generate an emulated transponder (XHSUP) from the file that will start the vehicle.

Hardware Technical Information:

- CPU: 8-core 2GHz
- RAM+ROM: 4G+128G
- Operation System: Android 9.0
- Screen Size: 10.1» HD Anti-glare; Anti-fingerprint.
 Super 10.1» anti-glare display enables top operation experience.
- Rear HD Camera: 13.0MP. The 13MP rear camera is designed to fit in multiple scenarios perfectly.
- Battery Capacity: 10000mAh. Long battery life and PD3.0 fast charge help keep you productive throughout your day.
- Charging: 30W Super Fast Charge
- Bluetooth: 5.0 Bluetooth
- WIFI: 2.4G/5G



KD-MAX

REMOTE GENERATION. FREQUENCY READER.

TRANSPONDER PRODUCTION & CLONING

"The **(KEYDIY** KD-MAX is the latest innovation for remote and transponder generation. Combining the portability and functionality of the KD-X2 with the convenience and versatility of the Mobile KD software database into one powerful device."

High Frequency Induction Area

- Special Remote Cloning Functionality
- Generates (KEYDIY B. NB and ZB series remotes

Transponder Cloning

- Fixed Code ID11, 12, 33 etc
- Texas Fixed 4C
- Texas Crypto 4D
- Texas Crypto Toyota 'G'
- Texas Crypto DST 70/83 (80 bit)
- Philips Crypto ID46 Megamos Crypto ID48 (96 bit)
- Toyota 'H' Cloning

Chip generation

- Philips: ID40/44
- Texas ID 4C
- Texas Crypto- 4D (ID60- 71)
- Texas Crypto Toyota 'G'
- Texas Crypto DST -70/83 (80 bit)
- Fixed code ID11, 12, 33 etc
- Philips Crypto ID46
- Megamos Crypto-ID48 Pre-coding
- Toyota 'H' (8A) Generation





Ignition Coil Detector

- Diagnose Immobiliser Data transmission issues
- Sniff data for ID46 & ID48

Portable Design

- 5 Inch LCD Touch Screen w/ a 1280*720P Resolution
- 3375 mAh Rechargeable **Battery**
- Normal Working Hours >8
- Standby time > 7 Days
- Camera
- Flashlight function

Art. KD-MAX-PACK

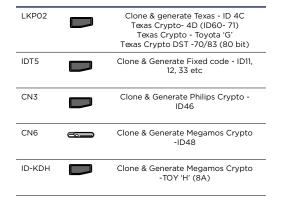
FREE Chip Kit Art ID. KD-CK

Other functions

- **Identify transponder**
- **Remote Copy**
- Check frequency
- Coin Battery tester
- Reset OEM PCB for re-use

Compatible Transponders

Description





ATA 'PTX4' 4 Channel REMOTE



Art. PTX4

PRODUCT DESCRIPTION

ATA PTX4 remote Controls up to four garage doors or gates Compatible with PTX4-P, 4C100AML, PTX4v1,TX2 +C101, HC107, HC106, HC105, 1C108, HC104, HC102

PRODUCT SPECIFICATION:

Suits models: All ATA 433.92Mhz motors, ATA GDO-2v5, v6, v7, ATAGDO-4v3, v4, v5, v6, ATA GDO-6 v1, v2, ATA GDO-7 v1, SecuraLift 2, ATA GDO-8 v1, v2, ATA GDO-9 v1

ATA 'PTX6' 4 Channel REMOTE



Art. PTX6

PRODUCT DESCRIPTION

ATA PTX6 remote Controls up to four garage doors or gates Compatible with PTX2v2 PTX5-P, MC100AML, PTX6, PTX5, PTX2, WTX4-V2, DTY5-D

PRODUCT SPECIFICATION:

- Number of Buttons: 4 Colour: Grey
- Suits models: ATA GDO-6 v3, ATA GDO-7 v2, ATA GDO-8 v1, v2, ATA GDO-9 v2, ATA GDO-9 v3, GDO-10, GD0-11, SGO-1 DCB-05, NES24v1. GDO-7v2. GD09v2, GD09v3 & GDO11

TOP 2024 EXPO OEM

MERLIN PREMIUM - 4-Channel



Art. E960M

PRODUCT DESCRIPTION

MERLIN premium remote Controls up to four different doors or gates Multi-frequency 433.92Mhz / 433.92Mhz / 434.54Mhz Battery & Key ring included PRODUCT SPECIFICATION: Suits models: Merlin MR600, MR800, MR650, MR850, MT5580P, MT60, MT60P, MT600, MT800, MT1000 MJ3800, MR1000, MT230 ML700, ML750, ML850, HC100AML, HC400ML, HC500ML, HC600ML, MR650EVO, MR850EVO & MT3850EVOHC400ML, HC500ML, HC600ML MR650EVO, MR850EVO & MT3850EVO1

MERLIN MINI - 2-Channel *NEW VERS.*



Art. M-842RS

PRODUCT DESCRIPTION

Merlin round mini remote Controls up to two garage doors or gates Compatible with M842, M-844, MC100AML, M834, M128, includes Battery, key ring & Visor clip

PRODUCT SPECIFICATION:

- Number of Buttons: 2
- Colour: Black & green
- Suits models: Merlin M-530, M-532 receivers
 - Frequency: 433Mhz Art. E980M

MERLIN FOB REMOTE - Water Resistant -



Commander Elite (MS105MYQ), Commander Extreme (MS125MYQ), SilentDrive™ Essential (MR655MYQ), SilentDrive™ Elite (MR855MYQ), Commander Ultimate (MJ3800MYQ), Commander MyQ, WhisperDrive, TiltMaster, PowerAce, CyclonePro, OverDrive,SilentDrive Elite & Much much more!

PRODUCT DESCRIPTION

PRODUCT SPECIFICATION:

Suits models: Commander

Essential (MS65MYQ).

Capable of coding both Merlin+ and Merlin+ 2.0 Motors

MERLIN FOB REMOTE - 4-Channel



Art. E970M

PRODUCT DESCRIPTION

Capable of coding both Merlin+ and Merlin+ 2.0 Motors

PRODUCT SPECIFICATION:

Suits models: Commander Essential (MS65MYQ) Commander Elite (MS105MYQ). Commander Extreme (MS125MYQ) SilentDrive^T Essential (MR655MYQ), SilentDrive™ Elite (MR855MYQ), Commander Ultimate (MJ3800MYQ), Commander MvQ. WhisperDrive, TiltMaster, PowerAce, CyclonePro, OverDrive, SilentDrive Elite & Much much more!

CHAMBERLAIN Universal 2-Channel



Art. MC100AML

PRODUCT DESCRIPTION

Chamberlain universal remote Controls up to two garage doors or gates Compatible with a large range of remotes Includes Battery & key ring

PRODUCT SPECIFICATION: Number of Buttons: 2 Colour: Black Suits models: Merlin M-500, M-501 & M-502 receivers Frequency: Multiple Battery Type: Coin Battery

Art. BHT4

BOSS 2-Channel



PRODUCT DESCRIPTION

Guardian BOSS Remote 2 channel remote Controls up to two different doors or gates Includes Battery, Wall mount & Sunvisor clip

PRODUCT SPECIFICATION:Compatible with BOSS

2211L-1 ,BOSS 2211L-2, STEEL-LINE 2211I-SL, CENTURION 2211L-C, LYNX 2211L-C-1, LYNX 2211L-C-2, LYNX 2211L-C-3, MODERN 2211L-M,GUARDIAN BHT3-S,GUARDIAN BHT3

B&D TB-7 4-Channel Remote



Art. 100510

PRODUCT DESCRIPTION B&D Controls up to four

garage doors or gates

PRODUCT SPECIFICATION: Number of Buttons: 4

- Colour: Red Body &
- Black Buttons Suits models: ATA Trio, ATA Rhino, B&D Tri-Tran openers only, B&D Control-A-Door P, B&D Control-A-Door P Diamond, B&D Control-A-Door P Diamond Whisper Quiet, B&D Control-A-Door Diamond Power Drive

B&D TB-7 4-Channel Remote



Art. 100511

PRODUCT DESCRIPTION

(CR2032)



PRODUCT SPECIFICATION: Number of Buttons: 4

- Colour: Red Body &
- Black Buttons
- Suits models: ATA Trio, ATA Rhino, B&D Tri-Tran openers only, B&D Control-A-Door P, B&D Control-A-Door P Diamond, B&D Control-A-Door P Diamond Whisper Quiet, B&D Control-A-Door Diamond Power Drive

SCAN TO SEE THE FULL **GARAGE & GATE RANGE ON**



🙀 sglocks.com.au







COMPARISON CHART

BMW EWS3 Key Learning

2015-2019 Jaguar Land Rover Write Key via Dump

Volvo Smart Key/Fobik Smart Key Learning

Volkswagen/Audi/BMW/Benz Key Unlock

o Need XP400 Pro and extra adapters







MaxilM IM508S

0

Δ

Δ

MaxilM IM608||

MaxilM IM608 Proll

Programming			
EEPROM Read/Write	Basic	Intermediate	Advanced
MCU Read/Write	Basic	Intermediate	Advanced
Immobilizer Read/Write	•	Intermediate	Advanced
Engine Read/Write	•	Intermediate	Advanced
Mercedes Infrared Key Read/Write	Δ	•	•
Remote Frequency Detection	Δ	•	•
IMMO			
Smart Mode (Guided and Automated Key Learning Function)	•	•	•
Auto Detect Make/Model/Year/System	•	•	•
Read PIN (Add Key/All Key Lost)	•	•	•
Key Generation / Key Learning / Remote Learning	•	•	•
IMMO ECU Reset/Adaption	•	•	•
IMMO ECU Refresh/Coding	•	•	•
Backup/Restore IMMO Data	•	•	•
Benz 3rd Generation IMMO Add Key, All Key Lost via OBD	Δ	•	•
Read/Write/Erase Benz ESL_W209 / W906 Data	0	0	•
Benz OE NEC Key Learning	0	0	•
Volkswagen/Audi MQB Add Key via OBD	•	•	•
Volkswagen/Audi 4th Generation IMMO Key Learning	•	•	•
Volkswagen/Audi 5th Generation IMMO Key Learning	•	•	•
BMW FEM/BDC Key Learning and Adaption	•	•	•
BMW CAS4/3/2/1 Key Learning	•	•	•

OE-Level Diagnostics			
All Systems for Over 80 Makes	•	•	•
MaxiFlash JVCI+(J2534 ECU Reprogrammer)		•	•
Remote Expert		•	•
ECU Coding		•	•
Active Test		•	•
Complete Service Functions	Basic	Intermediate	Advanced

Features			
Rechargeable Li-ion Battery	5000 mAh	15000 mAh	15000 mAh
Internet Updatable	Wi-Fi	Wi-Fi	Wi-Fi
Multilingual Support	•	•	•
Limited One Year Warranty	•	•	•
Touchscreen	7-inch	10.1-inch	10.1-inch
Memory	64 GB	64 GB	128 GB
Processor	Quad-core	Octa-core	Octa-core
Camera		8.0 Megapixel	16 Megapixel
Resolution	1024x600	1920x1200	1920x1200

©2023 Autel Intelligent Technology Corp., Ltd, All rights reserved

• www.autel.com







HUGE HARDWARE UPGRADE

HUGE OPERATING SYS UPGRADE

IM608PRO-II-KIT





























INDIVIDUAL COMPONENTS

Art.	Description	Price ex.GST
IM608-PRO-II	ADVANCED KEY PROGRAMMING TOOL includes IM608-PRO-II Tablet -JVCI MaxiFlash- XP400 Pro & Carry case)	\$5,690.00/each
IMKPA	EXPANDED KEY PROGRAMMING - 10x Accessories & Carry case	\$409.00/each
G-BOX3	FAST-MODE IMMO DECODER- For BENZ,BMW,EURO etc.	\$239.00/each
APB112	SMART KEY SIMULATOR - For TOY/LEX (46, 4D & H)	\$329.00/each
A-NIS-16-32	ADAPTOR CABLE - NISSAN 16 + 32 (SGM Systems)	\$69.00/each
A-CHR-12-8	ADAPTOR CABLE - CHRYSLER 12 + 8 (SGM systems)	\$59.00/each
SMRT-WCH	AUTEL - Smart Watch	\$359.00/each

Art ID: IM608-PRO-II-KIT























HUGE HARDWARE UPGRADE

HUGE OPERATING SYS UPGRADE

PRODUCT DESCRIPTION

Affordable Combination of Key Programing, All Systems Diagnostics, Advanced Maintenance Services, Smart Mode for Guided and Automated Key Learning, Expert Mode for Advanced Key Learning. OE Level Diagnostic Scan Tool and High IMMO Coverage for USA, Asian, European Vehicles.

KIT CONTAINS:

- IM508 Tablet
- XP200Key Programmer Art ID:
- Cables & Cords **USB** Adapter
- Carry Case



UPDATES

IM608-PRO-II-KIT







Lockdecoders



LOCKDECODERS are a specialist organisation dealing in the sales and development of sophisticated Automotive Key Cutters, versatile Transponder Cloning machines and high-quality Engravers since 2007.

Founded in England by local Automotive Locksmiths, LOCKDECODERS are dedicated to developing only the highest quality tools for the locksmithing industry, driven by their philosophy to provide "Tools That Really Work".







InstaCode

miracle A9-EA-L AUTO-lite

PRODUCT DESCRIPTION

- Connects to InstaCode
- Improved Noise Reduction Technology with Low-vibration Design
- Wireless (WIFI) Update Function
- Supplied with Automotive Key Vice
- Creates new keys from code
- Cuts 2 track & 4 track Laser Automotive Keys
- Also cuts Single and Double sided Auto Keys
- LED illuminated cutting area
- 27W DC Motor for a fast cut cycle
- Manual Operation Function
- Compact design for easy portability
- 2 Year Manufacturer Warranty
- Can be Upgraded to an A9E with the purchase of the Domestic Jaw (A9.DOM-VICE)

PRODUCT SPECIFICATION

Size (W X H X D): 276 x 353 x 341 mm

Weight: 19.5 Kg

• Spindle Motor Power: 24V (27W)

• Main Power: 240V (50/60Hz)

Art. Miracle A9-EA-L

Also Available:

Art.	Description
A9-EA	Auto code cutting machine - Comes with tablet
A9-E	Auto & Domestic code cutting machine - Comes with tablet
A9-E-L	Auto & Domestic code cutting machine - No Tablet

Lockdecoders

L3-30

PRODUCT DESCRIPTION

The L3-30 is the latest Fiber Laser Engraver from LDC. The L3 series Engravers are professional Engravers perfectly suited to Locksmtihs or similar that require a compact high quality commercial Laser Engraver, for fast engraving on items like Restricted Keys, Dog Tags, Scar Plates, Cylinders, Padlocks and 1000's of other things.

- · Fast, Quiet & Accurate
- Advanced Laser technology
- Laser Marking & Cutting
- Minimizes installation space due to compact size (can be placed on table)
- Safety Cover automatically closes when engraving is commenced & opens when finished.
- · Black / White engraving options
- · Internal camera enhances design process
- Laser auto focusing automatically finds the focus point
- Vacuum is automatically turned on & off as needed (very quiet) vacuum intakes dust and fumes keeping the work area clean and safe
- NEW easy to use Magic Art 7 Software (Included)
- The sight protection glass on the safety door protects users when looking at the engraving job

PRODUCT SPECIFICATION

- Max Material Height 100mm
- Internal chamber area 350mm(W) x 100mm(H) x 170mm(D)
- Max Material Weight: 20kg
- Air Cooling
- Laser Power: 30W
- Class 1 Laser
- Size (W X H X D): 404 x 556 x 590 mm
- Machine Weight: 46Kg

magic 2S

Compact engraving

PRODUCT DESCRIPTION

Magic-2S engraves texts and images on almost every metal surface (brass, steel, hardened steel, stainless steel, nickel silver etc.) with its diamond tipped engraving tip.

The Magic-2S is:

- Light Weight & Compact Size
- Sophisticated Design
- Quiet
- Portable
- Easy to use
- Wireless operations
- Compatible with PC or Tablet
- Laser pointer for easy job setup

PRODUCT SPECIFICATION

- Size (W X H X D): 258 x 274 x 339 mm
- Weight: 15Kg
- Power Supply: 240v 50/60Hz
- Tool Type: Diamond Tip
- Engraving Area: 105mm x 100mm





Art. L3-30



Art. 2S



"A great opportunity to support your Association"

The latest Restricted Key System developed for the Master Locksmiths Association of Australasia (MLAA) and proudly supplied by SG Lock & Security.

Designed by the best in the industry with a superior key profile design that ensures the key clamps & cuts correctly and is one of the hardest inline restricted systems to manipulate on the market.

With 4 different key profiles, a massive range of 52 different barrels and a 10-year design registration on ALL 4 Key Profiles (A, B, C & M) you can provide your customer with a TRUE 10-year registration on a multi-profile site.

Design Registration until 2030

Design Registration provides legal protection against unauthorised key duplication/production.



MLAA Trusted & Recognised Key Head

Nickel Silver - for strength!

High quality Nickel Silver keys, extremely strong and durable.

Precision colour inserts for easy identification.





Customer Testimonial

CLOSS

As an organisation, we have been very impressed with the ML20 keying platform.

The barrel range is more than ample and the assembled product works perfectly in all the housing brands (oval & night latch) that we have tried.

The ability to acquire short-run key blanks is an added feature that we've not had available from any other keying platform before.

This provides us reassurance that when we need to use another of the keyways, we can achieve this with short run blanks until our coined blanks arrive.

SG Locks have done a superb job in bringing this MLAA branded product to the market Thank you to the whole team!

- CLASS LOCKSMITHS



Multiple Profiles (A, B, C & M) Available NOW

Caters for large multi-profile sites.

Design & create systems with expansion from the very start. A, B, C & M profiles all available





Complete range of barrels to suit all common locks. Note: 13 different barrels in A, B, C & M Profiles.

Superior Key Design

The key profile design ensures accurate clamping & cutting every time. ML20's intricate profile designs also ensure it is one of the hardest inline restricted systems to manipulate.

ML20



ML20 PRODUCT RANGE

1905		
Art ID	Description	Size
ML20-570-A-SC	570 Oval Cyl. BARREL - "A" PROFILE	6 Pin
ML20-570-B-SC	570 Oval Cyl. BARREL - "B" PROFILE	6 Pin
ML20-570-C-SC	570 Oval Cyl. BARREL - "C" PROFILE	6 Pin
ML20-570-M-SC	570 Oval Cyl. BARREL - "M" PROFILE	6 Pin

Art ID	Description	Size	
ML20-9555-1-A-CP	9555-1 Euro Cyl. (Fixed Cam) BARREL - "A" PROFILE	6 Pin	
ML20-9555-1-B-CP	9555-1 Euro Cyl. (Fixed Cam) BARREL - "B" PROFILE	6 Pin	
ML20-9555-1-C-CP	9555-1 Euro Cyl. (Fixed Cam) BARREL- "C" PROFILE	6 Pin	
ML20-9555-1-M-CP	9555-1 Euro Cyl. (Fixed Cam) BARREL - "M" PROFILE	6 Pin	

	Art ID	Description	Size
	ML20-570HB-A-SC	570 Oval (Hold Back) Cyl. BARREL - "A" PROFILE	6 Pin
	ML20-570HB-B-SC	570 Oval (Hold Back) Cyl. BARREL - "B" PROFILE	6 Pin
	ML20-570HB-C-SC	570 Oval (Hold Back) Cyl. BARREL - "C" PROFILE	6 Pin
	ML20-570HB-M-SC	570 Oval (Hold Back) Cyl. BARREL - "M" PROFILE	6 Pin

Art ID	Description	Size
ML20-9555-2-A-CP	9555-2 Euro Cyl. (Fixed Cam Turn) BARREL - "A" PROFILE	6 Pin
ML20-9555-2-B-CP	9555-2 Euro Cyl. (Fixed Cam Turn) BARREL- "B" PROFILE	6 Pin
ML20-9555-2-C-CP	9555-2 Euro Cyl. (Fixed Cam Turn) BARREL - "C" PROFILE	6 Pin
ML20-9555-2-M-CP	9555-2 Euro Cyl. (Fixed Cam Turn) BARREL - "M" PROFILE	6 Pin

400		
Art ID	Description	Size
ML20-201-A-SC	201 Rim Cyl. (Round) BARREL - "A" PROFILE	6 Pin
ML20-201-B-SC	201 Rim Cyl. (Round) BARREL - "B" PROFILE	6 Pin
ML20-201-C-SC	201 Rim Cyl. (Round) BARREL - "C" PROFILE	6 Pin
ML20-201-M-SC	201 Rim Cyl. (Round) BARREL - "M" PROFILE	6 Pin

Art ID	Description	Size
ML20-9555-3-A-CP	9555-3 Euro Cyl. (Lazy Cam) BARREL - "A" PROFILE	6 Pin
ML20-9555-3-B-CP	9555-3 Euro Cyl. (Lazy Cam) BARREL - "B" PROFILE	6 Pin
ML20-9555-3-C-CP	9555-3 Euro Cyl. (Lazy Cam) BARREL - "C" PROFILE	6 Pin
ML20-9555-3-M-CP	9555-3 Euro Cyl. (Lazy Cam) BARREL - "M" PROFILE	6 Pin

6		
Art ID	Description	Size
ML20-8221-A-SC	8221 (PD) Cyl. BARREL - "A" PROFILE	6 Pin
ML20-8221-B-SC	8221 (PD) Cyl. BARREL - "B" PROFILE	6 Pin
ML20-8221-C-SC	8221 (PD) Cyl. BARREL - "C" PROFILE	6 Pin
ML20-8221-M-SC	8221 (PD) Cyl. BARREL - "M" PROFILE	6 Pin

Art ID	Description	Size
ML20-7105-A-CP	Blaxland Inner Cyl. BARREL - "A" PROFILE	5 Pin
ML20-7105-B-CP	Blaxland Inner Cyl. BARREL- "B" PROFILE	5 Pin
ML20-7105-C-CP	Blaxland Inner Cyl. BARREL - "C" PROFILE	5 Pin
ML20-7105-M-CP	Blaxland Inner Cyl. BARREL - "M" PROFILE	5 Pin

•	20	
Art ID	Description	Size
ML20-530-A-SC	530 Cyl. BARREL - "A" PROFILE	6 Pin
ML20-530-B-SC	530 Cyl. BARREL - "B" PROFILE	6 Pin
ML20-530-C-SC	530 Cyl. BARREL - "C" PROFILE	6 Pin
ML20-530-M-SC	530 Cyl. BARREL - "M" PROFILE	6 Pin

Art ID	Description	Size
ML20-495-A-CP	Whitco Screen Door Cyl. BARREL - "A" PROFILE	5 Pin
ML20-495-B-CP	Whitco Screen Door Cyl. BARREL - "B" PROFILE	5 Pin
ML20-495-C-CP	Whitco Screen Door Cyl. BARREL - "C" PROFILE	5 Pin
ML20-495-M-CP	Whitco Screen Door Cyl. BARREL - "M" PROFILE	5 Pin

Art ID Description Size ML20-001-A-SC 001 Inner Cyl. BARREL - "A" PROFILE 6 Pin ML20-001-B-SC 001 Inner Cyl. BARREL - "B" PROFILE 6 Pin ML20-001-C-SC 001 Inner Cyl. BARREL - "C" PROFILE 6 Pin ML20-001-M-SC 001 Inner Cyl. BARREL - "M" PROFILE 6 Pin

Art ID	Description
ML20-KB-A	EMBOSSED Key Blank - "A" PROFILE
ML20-KB-B	EMBOSSED Key Blank - "B" PROFILE
ML20-KB-C	EMBOSSED Key Blank - "C" PROFILE
ML20-KB-M	EMBOSSED Key Blank - "M" PROFILE

KEYS

KEY II	NSERTS	¥	PINS

Art ID	Description	Size	
ML20-8466-A-SC	8466 Kawneer Cyl. BARREL - "A" PROFILE	6 Pin	
ML20-8466-B-SC	8466 Kawneer Cyl. BARREL - "B" PROFILE	6 Pin	
ML20-8466-C-SC	8466 Kawneer Cyl. BARREL - "C" PROFILE	6 Pin	
ML20-8466-M-SC	8466 Kawneer Cyl. BARREL - "M" PROFILE	6 Pin	

.

Art ID	Description	Colour
ML20-KI-BK	Coloured KEY INSERT - Black	* Black *
ML20-KI-BL	Coloured KEY INSERT - Blue	* Blue *
ML20-KI-GN	Coloured KEY INSERT - Green	* Green *
ML20-KI-OR	Coloured KEY INSERT - Orange	* Orange *
ML20-KI-PK	Coloured KEY INSERT - Pink	* Pink *
ML20-KI-RD	Coloured KEY INSERT - Red	* Red *
ML20-KI-WH	Coloured KEY INSERT - White	* White *
ML20-KI-YE	Coloured KEY INSERT - Yellow	* Yellow *
ML20-HAR-PIN	HARDENED PINS to Suit All ML20 Restricted Barrels	* Hardened Steel *

2.0		
Art ID	Description	Size
ML20-TRI-A-CP	TRILOCK Cyl. BARREL - "A" PROFILE	6 Pin
ML20-TRI-B-CP	TRILOCK Cyl. BARREL - "B" PROFILE	6 Pin
ML20-TRI-C-CP	TRILOCK Cyl. BARREL - "C" PROFILE	6 Pin
ML20-TRI-M-CP	TRILOCK Cyl. BARREL - "M" PROFILE	6 Pin

 $^{{\}rm *Prices\ may\ be\ changed\ at\ any\ time\ without\ further\ notice.\ Please\ refer\ to\ www.sglocks.com.au\ for\ our\ current\ pricing}$







Lock Pins

Specialty Products
& Manufacturing, LLC



With 30+ years of specialised manufacturing in the security industry, SP LOCK PINS produces high-quality Lock Pins and Lock Pin Kits for locksmiths and leading lock brand manufacturers.







- Type: Spooled Top Pin
- Top Pin designed to give additional security to inline cylinders
- Colour: Gold
- Material: #360 Alloy Brass (Full-Hard)
- Packet of 100
- Made in USA



SPOOLED TOP PIN (SECURITY PINS)



Art ID	Colour	Description	Packet (qty: 100)
155-SP-TOP-PIN	* Gold *	SPOOLED TOP PIN (0.155") - Pkt of 100	CFP
170-SP-TOP-PIN	* Gold *	SPOOLED TOP PIN (0.170") - Pkt of 100	CFP
180-SP-TOP-PIN	* Gold *	SPOOLED TOP PIN (0.180") - Pkt of 100	CFP
200-SP-TOP-PIN	* Gold *	SPOOLED TOP PIN (0.200") - Pkt of 100	CFP
240-SP-TOP-PIN	* Gold *	SPOOLED TOP PIN (0.240") - Pkt of 100	CFP

^{*} Most Common increments to suit Australian standard stack heights



.115 Dia.


TOP PINS (AUS STANDARD)

Art ID	Colour	Description	Price _{qty:} 144	Price qty: 1000
.125-TOP-PIN	* Green *	TOP PIN *GREEN* (0.125")	CFP	CFP
.150-TOP-PIN	* Green *	TOP PIN *GREEN* (0.150")	CFP	CFP
.185-TOP-PIN	* Gold *	TOP PIN * GOLD* (0.185")	CFP	CFP
.200-TOP-PIN	* Green *	TOP PIN *GREEN* (0.200")	CFP	CFP





COLOUR COATED BOTTOM PINS (AUS STANDARD)




				1
Art ID	Colour	Packet (qty: 144)	Box (qty: 1000)	5x Boxes (qty: 5000)
0-BOTTOM-PIN	* Silver *	CFP	CFP	CFP
1-BOTTOM-PIN	* Gold *	CFP	CFP	CFP
2-BOTTOM-PIN	* Green *	CFP	CFP	CFP
3-BOTTOM-PIN	* Purple *	CFP	CFP	CFP
4-BOTTOM-PIN	* Red *	CFP	CFP	CFP
5-BOTTOM-PIN	* Silver *	CFP	CFP	CFP
6-BOTTOM-PIN	* Gold *	CFP	CFP	CFP
7-BOTTOM-PIN	* Green *	CFP	CFP	CFP
8-BOTTOM-PIN	* Purple *	CFP	CFP	CFP
9-BOTTOM-PIN	* Red *	CFP	CFP	CFP



COLOUR COATED MASTER PINS (AUS STANDARD)



	Art ID	Colour	Packet (qty: 144)	Box (qty: 1000)	5x Boxes (qty: 5000)
ě	2-MASTER-PIN	* Red *	CFP	CFP	CFP
	3-MASTER-PIN	* Silver *	CFP	CFP	CFP
	4-MASTER-PIN	* Gold *	CFP	CFP	CFP
	5-MASTER-PIN	* Green *	CFP	CFP	CFP
	6-MASTER-PIN	* Purple *	CFP	CFP	CFP
	7-MASTER-PIN	* Red *	CFP	CFP	CFP
	8-MASTER-PIN	* Silver *	CFP	CFP	CFP
	9-MASTER-PIN	* Gold *	CFP	CFP	CFP



ACCESSORIES

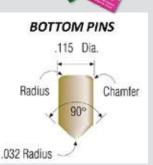
Art ID	Size/Colour Description		Price
SHM	S/Steel	CURVED SHIMS - Stainless Steel - Pkt of 25	CFP
SPR-L	* Bronze *	LOCK SPRINGS - Long (Standard) - Pkt of 144	CFP
SPR-S	* Bronze *	LOCK SPRINGS - Short (Standard) - Pkt of 144	CFP



Lock Pins



NICKEL SILVER BOTTOM PINS (AUS STANDARD)



				The second secon
Art ID	Colour	Packet (qty: 144)	Box (qty: 1000)	5x Boxes (qty: 5000)
0-BOTTOM-PIN-NS	* Silver *	CFP	CFP	CFP
1-BOTTOM-PIN-NS	* Blue *	CFP	CFP	CFP
2-BOTTOM-PIN-NS	* Green *	CFP	CFP	CFP
3-BOTTOM-PIN-NS	* Purple *	CFP	CFP	CFP
4-BOTTOM-PIN-NS	* Red *	CFP	CFP	CFP
5-BOTTOM-PIN-NS	* Silver *	CFP	CFP	CFP
6-BOTTOM-PIN-NS	* Blue *	CFP	CFP	CFP
7-BOTTOM-PIN-NS	* Green *	CFP	CFP	CFP
8-BOTTOM-PIN-NS	* Purple *	CFP	CFP	CFP
9-BOTTOM-PIN-NS	* Red *	CFP	CFP	CFP



TE2 - GAINSBOROUGH AFTERMARKET PINS



Art ID	Colour	Packet (qty: 144)
GAINS-BP0	* Gold *	CFP
GAINS-BP1	* Gold *	CFP
GAINS-BP2	* Gold *	CFP
GAINS-BP3	* Gold *	CFP
GAINS-BP4	* Gold *	CFP
GAINS-BP5	* Gold *	CFP
GAINS-BP6	* Gold *	CFP
GAINS-BP7	* Gold *	CFP
GAINS-BP8	* Gold *	CFP



Art ID	Size/Colour	Description	Price
SGL-GAINS	9 Sizes	'Gainsborough' (TE2) BOTTOM PIN KIT - 9 Sizes in Compact Case	CFP
SGL-115	18 Sizes	'AUS' PIN KIT - MAST & BOTT PINS (0.115" Dia.) - Metal Case	CFP
SGL-115-ECON	22 Sizes+Spr./Shim	'Economy' PIN KIT - MAST & BOTT & TOP PINS (0.115" Dia.) - Plastic Case	CFP
SPK-55	113 Sizes+Spr.	'Universal' PIN KIT - 113 Sizes (0.115" Dia.) - 5/1000 Increments	CFP

'BOTTOM PIN - RESTOCK KIT'



PRODUCT SPECIFICATION

- Type: Bottom Pins
- Material: #360 Alloy Brass (Full-Hard)
- 10 x Packet of 144
- Made in USA

Sizes:

- No.0 (0.150") SILVER
- No.1 (0.165") GOLD No.2 (0.180") GREEN
- No.3 (0.195") PURPLE No.4 (0.210") RED No.5 (0.225") SILVER

- No.6 (0.240") GOLD No.7 (0.255") GREEN No.8 (0.270") PURPLE
- No.9 (0.285") RED



Art ID.

SGL-BOTT-REST-KIT



'MASTER PIN- RESTOCK KIT'



PRODUCT SPECIFICATION

- Type: Master Pins
- Material: #360 Alloy Brass (Full-Hard)
- 10 x Packet of 144
- Made in USA

Sizes:

- No.2 (0.030") RED
- No.3 (0.045") SILVER No.4 (0.060") GOLD
- No.5 (0.075") GREEN
- No.6 (0.090") PURPLE No.7 (0.105") RED
- No.8 (0.120") SILVER





Art ID.

SGL-MAST-REST-KIT



SUITABLE FOR VANS (305MM X 203MM)



(SMALL 305mm x 203mm)

PRODUCT DESCRIPTION

This high quality rubber pinning mat from SP LOCK PINS is a must have for any mobile locksmith.

The mat comes with several raised sections and indents to help prevent pin loss and streamline the pinning job process.

The underside of the mat is also mildly adhesive ensuring it stays in place and won't slide around, making it a great option for vans and mobile workshops.

PRODUCT SPECIFICATION


Art. PMAT-S

Material: Rubber

Dimensions: 305 x 203mm

LARGE PINNING MAT

SUITABLE FOR SHOPS (533MM X 305MM)



(LARGE 533mm x 305mm)

PRODUCT DESCRIPTION

This high quality rubber pinning mat from SP LOCK PINS is a must have for any locksmith workshop.

The mat comes with several raised sections and indents to help prevent pin loss and streamline the pinning job process.

The underside of the mat is also mildly adhesive ensuring it stays in place and won't slide around, making it a great option for multiple workshop surfaces.

PRODUCT SPECIFICATION

Material: Rubber

Dimensions: 533 x 305mm

Art. PMAT-L





OCT - NOV PROMO

"Winners are Pinners"

Lock Pins



SPEND OVER \$650.00*

ON



In the one order AND RECEIVE

1 x SMALL PINNING MAT SUITABLE FOR VANS

This high quality rubber pinning mat from SP LOCK PINS is a must have for any mobile locksmith.

The mat comes with several raised sections and indents to help prevent pin loss and streamline the pinning job process.

The underside of the mat is also mildly adhesive ensuring it stays in place and won't slide around, making it a great option for vans and mobile workshops.



SPEND OVER **\$950.00**

ON




In the one order AND RECEIVE 1 x LARGE PINNING MAT SUITABLE FOR SHOPS

This high quality rubber pinning mat from SP LOCK PINS is a must have for any mobile locksmith.

The mat comes with several raised sections and indents to help prevent pin loss and streamline the pinning job process.

The underside of the mat is also mildly adhesive ensuring it stays in place and won't slide around, making it a great option for vans and mobile workshops.





SPEND OVER \$1350.00

ON



In the one order AND RECEIVE

1 x LARGE PINNING MAT SUITABLE FOR SHOPS

1 x SMALL PINNING MAT SUITABLE FOR VANS

"OCT/NOV Promo" valid until 30th November 2024 or whilst stocks last. * Free Promotion item is only valid for online orders * Pricing shown excludes GST pricing as of 15/10/2024 and is subject to change. For most accurate pricing please check the sglocks website.



























Your Sales Managers:













Colin McFarland 0491 445 005

Vince Carson 0437 770 576

Ian York 0472 698 398

Henry Guldon 0400 613 714

David Clohesy 0492 090 558

NZ Toll Free 0800 00 15 98